

Regular Meeting of the Board of Directors Tuesday, October 23, 2018 10:00 a.m.

Antelope Valley Transit Authority Community Room 42210 6th Street West, Lancaster, California www.avta.com

AGENDA

For record keeping purposes, and if staff may need to contact you, we request that a speaker card, located at the Community Room entrance, be completed and deposited with the AVTA Clerk of the Board. This will then become public information. Please note that you do not have to complete this form or state your name to speak. A three-minute time limit will be imposed on all speakers other than staff members.

In accordance with the Americans with Disabilities Act of 1990, if you require a disability-related modification or accommodation to attend or participate in this meeting, including auxiliary aids or services, please contact the Clerk of the Board at (661) 729-2206 at least 72 hours prior to the scheduled Board of Directors meeting.

Translation services for Limited English Proficiency (LEP) persons are also available by contacting the Clerk of the Board at least 72 hours prior to the meeting.

Please turn off, or set to vibrate, cell phones, pagers, and other electronic devices for the duration of this meeting.

CALL TO ORDER

PLEDGE OF ALLEGIANCE

ROLL CALL:

Chairman Marvin Crist, Vice Chair Dianne Knippel, Director Steve Hofbauer, Director Angela Underwood–Jacobs, Director Michelle Flanagan, Director Juan Carrillo

APPROVAL OF AGENDA

PUBLIC BUSINESS - AGENDIZED AND NON-AGENDIZED ITEMS:

If you would like to address the Board on any agendized or non-agendized items, you may present your comments at this time. Please complete a speaker card (available as you enter the Community Room) and provide it to the Clerk of the Board. Speaking clearly, state and spell your name for the record. **State law generally prohibits the Board of Directors from taking action on or discussing non-agenda items; therefore, your matter will be referred to the Authority's Executive Director/CEO for follow-up**. Each speaker is limited to three (3) minutes.

SPECIAL REPORTS, PRESENTATIONS, AND REQUESTS FOR DIRECTION (SRP): During this portion of the meeting, staff will present information not normally covered under regular meeting items. This information may include, but is not limited to budget presentations, staff conference presentations, or information from outside sources that relates to the transit industry. Staff will seek direction as is necessary from the Board with regard to the following item(s).

- SRP 1 PRESENTATION TO AVTA EMPLOYEE OF THE FIRST QUARTER FOR FISCAL YEAR 2018/2019 (FY19) (JULY 1 SEPTEMBER 30, 2018) MACY NESHATI
- SRP 2 PRESENTATION TO TRANSDEV OPERATOR AND EMPLOYEE OF THE MONTH FOR AUGUST AND SEPTEMBER 2018 MARTIN TOMPKINS, TRANSDEV
- SRP 3 LEGISLATIVE REPORT FOR OCTOBER 2018 JUDY VACCARO-FRY
- SRP 4 DISADVANTAGED BUSINESS ENTERPRISE PROGRAM UPDATE (AUGUST 1 SEPTEMBER 30, 2018) NORM HICKLING
- SPR 5 DISCUSSION AND POSSIBLE DIRECTION TO STAFF REGARDING FURTHER JOINT EXERCISE OF POWERS AGREEMENT AMENDMENT REGARDING BOARD MEMBER QUALIFICATIONS ALLISON BURNS, GENERAL COUNSEL

CONSENT CALENDAR (CC): Items 1 through 5 are consent items that may be received and filed and/or approved by the Board in a single motion. If any member of the Executive Board wishes to discuss a consent item, please request that the item be pulled for further discussion and potential action.

CC 1 BOARD OF DIRECTORS MEETING MINUTES OF SEPTEMBER 25, 2018 – KAREN DARR

Recommended Action: Approve the Board of Directors Regular Meeting Minutes of September 25, 2018.

CC 2 FINANCIAL REPORTS FOR AUGUST AND SEPTEMBER 2018 – JUDY VACCARO-FRY

Recommended Action: Receive and file the Payroll History Report for the month ended September 30, 2018; Cash Disbursements Reports: one by vendor, and one by check number, for the month ended September 30, 2018; Treasurer's Report for the month ended August 31, 2018; and Bank Statements for the one month ended September 30, 2018.

CC 3 FY19 FIRST QUARTER LOS ANGELES COUNTY SHERIFF'S DEPARTMENT (LASD) REPORT (JULY 1 – SEPTEMBER 30, 2018) – KELLY MILLER

Recommended Action: Receive and file the FY19 First Quarter LASD report for the period covering July 1 through September 30, 2018.

CC 4 BOARD OF DIRECTORS 2019 MEETINGS CALENDAR – KAREN DARR

Recommended Action: Approve the 2019 meetings calendar for the Board of Directors.

CC 5 TRANSIT ASSET MANAGEMENT (TAM) PLAN - MARK PERRY

Recommended Action: Receive and file the TAM Plan.

NEW BUSINESS (NB):

NB 1 TASK ORDER NO. 6 TO DUKE ENGINEERING AND ASSOCIATES, INC., UNDER MASTER CONTRACT #2017-41, FOR FINAL DESIGN AND BID SPECIFICATIONS FOR EBUS CHARGING STATIONS AT CITY OF LANCASTER PARKING / METROLINK STATION – MARK PERRY

Recommended Action: Authorize the Executive Director/CEO to execute Task Order 6 for an amount of \$169,660, to Duke Engineering and Associates, Inc., Lancaster, CA, under Master Contract #2017-41, for final design and bid specifications for eBus charging stations at the City of Lancaster parking lot adjacent to the Metrolink Station on Sierra Hwy between Lancaster Blvd. and Ave I.

NB 2 TRANSIT ADVISORY COMMITTEE (TAC) ENHANCEMENT – MACY NESHATI

Recommended Action: Approve staff's request to provide the Executive Director/CEO with the authority to set the TAC's meeting frequency, agenda, and scheduled dates.

CLOSED SESSION (CS):

PRESENTATION BY LEGAL COUNSEL OF ITEM(S) TO BE DISCUSSED IN CLOSED SESSION:

CS 1 Conference with Legal Counsel – Pursuant to Government Code Section 54956.9(a)

Pending Litigation: Clark v. AVTA, LASC Case No. MC026036

Pending Litigation: Sabina M. Andrade v. AVTA

Pending Litigation: Marsh v. AVTA USDC Case No. 2:16-cv-0937-PSG Pending Litigation: Edsger Alvarez v. AVTA Summons Case No. BC700987 Benjamin Alfaro v. AVTA Summons Case No. BC701049

- CS 2 Conference with Legal Counsel Pursuant to Government Code Section 54956.9(d)(2)
 Significant exposure to litigation (one potential case)
- CS 3 Conference with Legal Counsel Pursuant to Government Code Section 54956.9(d)(4)
 Consideration of whether to initiate litigation (one potential case)
- CS 4 Conference with Legal Counsel Pursuant to Government Code Section 54956.9(D)(4)
 Consideration of initiation of litigation (one potential case)

RECESS TO CLOSED SESSION

RECONVENE TO PUBLIC SESSION

REPORT BY LEGAL COUNSEL OF ACTION TAKEN IN CLOSED SESSION REPORTS AND ANNOUNCEMENTS (RA):

RA 1 Report by the Executive Director/CEO

MISCELLANEOUS BUSINESS - NON-AGENDA BOARD OF DIRECTORS ITEMS:

During this portion of the meeting, Board Members may address non-agenda items by briefly responding to statements made or questions posed by the public, asking a question for clarification, making a brief announcement, or making a brief report on their own activities. State law generally prohibits the AVTA Board of Directors from taking action on or discussing items not on the agenda. Matters will be referred to the Executive Director/CEO for follow-up.

Board of Directors – Regular Meeting Agenda October 23, 2018 Page 5

ADJOURNMENT:

Adjourn to the Regular Meeting of the Board of Directors on November 27, 2018 at 10:00 a.m. in the Antelope Valley Transit Authority Community Room, 42210 6th Street West, Lancaster, CA.

The agenda was posted by 5:00 p.m. on October 18, 2018 at the entrance to the Antelope Valley Transit Authority, 42210 6th Street West, Lancaster, CA 93534.

Copies of the staff reports and attachments or other written documentation relating to each proposed item of business on the agenda presented for discussion by the Board of Directors are on file in the Office of the Executive Director/CEO. Any disclosable public records related to an open session item on a regular meeting agenda and distributed by the AVTA to the Board of Directors less than 72 hours prior to that meeting are on file in the Office of the Executive Director/CEO. These documents are available for public inspection during regular business hours at the Customer Service window of the AVTA at 42210 6th Street West, Lancaster or by contacting the Clerk of the Board at (661) 729-2206.



Regular Meeting of the Board of Directors Tuesday, September 25, 2018 10:00 a.m.

Antelope Valley Transit Authority Community Room 42210 6th Street West, Lancaster, California www.avta.com

UNOFFICIAL MINUTES

CALL TO ORDER:

Chairman Crist called the meeting to order at 10:10 a.m.

PLEDGE OF ALLEGIANCE:

Director Carrillo led the Pledge of Allegiance.

ROLL CALL:

PRESENT

Chairman Marvin Crist, Vice Chair Dianne Knippel, Director Steve Hofbauer, Director Angela Underwood–Jacobs, Director Michelle Flanagan, Director Juan Carrillo

APPROVAL OF AGENDA

Motion: Approve the agenda as comprised.

Moved by Director Hofbauer, seconded by Director Underwood-Jacobs

Vote: Motion Carried (6-0-0-0)

Yeas: Chairman Crist, Vice Chair Knippel, Directors Hofbauer, Underwood-

Jacobs, Flanagan, Carrillo

PUBLIC BUSINESS - AGENDIZED AND NON-AGENDIZED ITEMS:

Fran Sereseres – spoke about the poor suspension on the Access Services vehicles, the need for shelters over the disabled riders section at the Lancaster Metrolink Station and at the bus stop on Fern Avenue, north of Jackman St. She also asked how the High Speed Rail (HSR) project could affect the Lancaster Metrolink Station. Director Hofbauer replied there are several HSR community meetings showing the different routes. Chairman Crist added the HSR would have a positive effect on the Lancaster Metrolink Station.

Charlotte Baxter – thanked the Board for installing trash bins and/or benches at the bus stops on K-8 and 10th St. W. by the Sgt. Steve Owen Memorial Park and for implementing the Antelope Valley College Student Connect (Route 8) service. She added the electric bus batteries are depleted at approximately the same time thereby causing schedule delays.

Kathleen Mead – requested transit assistance for her special needs child. Executive Director/CEO Macy Neshati was directed to assist Ms. Mead and provide an update to Director Hofbauer.

SRP 1 PRESENTATION TO TRANSDEV OPERATOR AND EMPLOYEE OF THE MONTH FOR AUGUST 2018

Chairman Crist stated this item was pulled from the agenda.

SRP 2 LEGISLATIVE REPORT FOR SEPTEMBER 2018

Director of Finance and Administration Judy Vaccaro-Fry presented information regarding the short-term Continuing Resolution to continue U.S. Department of Transportation funding through December 7, 2018, and the Access & Mobility and Sustainable Communities Planning grant opportunities. She also provided updates regarding Senate Bill (SB) 1119 (Low Carbon Transit Operation Program), Assembly Bill (AB) 2034 (Human Trafficking), AB2304 (Transit Pass Program), and AB2061 (Clean Truck Deployment Act).

The Board discussed the disadvantaged communities within AVTA's service area. Director Carrillo requested previous and current maps showing the disadvantaged communities.

CONSENT CALENDAR (CC):

CC 1 BOARD OF DIRECTORS MEETING MINUTES OF AUGUST 28, 2018 Approve the Board of Directors Regular Meeting Minutes of August 28, 2018.

CC 2 FINANCIAL REPORTS FOR JULY AND AUGUST 2018

Receive and file the financial reports for July and August 2018.

CC 3 RESOLUTION NO. 2018-021, AUTHORIZING THE EXECUTIVE DIRECTOR/CEO TO EXECUTE ALL REQUIRED DOCUMENTS OF THE FEDERAL TRANSIT ADMINISTRATION (FTA) AS REQUIRED BY THE DEPARTMENT OF TRANSPORTATION'S (DOT) PROGRAM FOR FISCAL YEAR 2018/2019 (FY19)

Adopt Resolution No. 2018-021, a Resolution of the Board of Directors of the Antelope Valley Transit Authority authorizing the Executive Director/CEO to execute all required documents of the FTA as required by the DOT's program for Fiscal Year 2018/2019.

Motion: Approve the Consent Calendar

Moved by Vice Chair Knippel, seconded by Director Flanagan

Vote: Motion Carried (6-0-0-0)

Yeas: Chairman Crist, Vice Chair Knippel, Directors Hofbauer,

Underwood-Jacobs, Flanagan, Carrillo

Nays: None Abstain: None Absent: None

NEW BUSINESS (NB):

NB 1 CONTRACT AWARD FOR UNARMED SECURITY GUARD SERVICES

The Board waived the presentation of the staff report.

Motion: Authorize the Executive Director/CEO to execute Contract #2019-04 for unarmed security guard services to OPSEC Specialized Protection, Lancaster, CA, for an amount not to exceed \$75,000 per year for a five-year term.

Moved by Vice Chair Knippel, seconded by Director Flanagan

Vote: Motion Carried (6-0-0-0)

Yeas: Chairman Crist, Vice Chair Knippel, Directors Hofbauer,

Underwood-Jacobs, Flanagan, Carrillo

NB 2 CONTRACT AWARD FOR IN-PLANT BUS MANUFACTURING INSPECTION SERVICES

The Board waived the presentation of the staff report.

Motion: Authorize the Executive Director/CEO to execute Contract #2019-06 for in-plant bus manufacturing inspection services to Vehicle Technical Consultants, Inc., Beaumont, CA, for an amount of \$117,500, plus applicable sales tax.

Moved by Vice Chair Knippel, seconded by Director Flanagan

Vote: Motion Carried (6-0-0-0)

Yeas: Chairman Crist, Vice Chair Knippel, Directors Hofbauer,

Underwood-Jacobs, Flanagan, Carrillo

Nays: None Abstain: None Absent: None

NB 3 2018 NEW EMPLOYMENT CENTER COMMUTER SERVICES

Mr. Neshati presented the staff report.

Addressing the Board on this matter

Fran Sereseres – ask about the available jobs at the employment center. Mr. Neshati replied the employment center refers to the Edward Air Force Base (EAFB) Installation, Mojave Air and Space Port, The Spaceship Company, and Santa Clarita Industrial Center.

Motion: (1) Approve staff's proposed new Employment Center Commuter Services to be implemented within the next 90 calendar days; and (2) authorize staff to finalize the fare structures; develop service schedules and brochures; conduct community and employer outreach/travel training sessions; enroll employees in the commuter service; and conduct monthly pass sales.

Moved by Vice Chair Knippel, seconded by Director Hofbauer

Vote: Motion Carried (6-0-0-0)

Yeas: Chairman Crist, Vice Chair Knippel, Directors Hofbauer,

Underwood-Jacobs, Flanagan, Carrillo

NB 4 FIRST AMENDMENT OF THE AMENDED AND RESTATED JOINT EXERCISE OF POWERS AGREEMENT (JPA)

Allison Burns, General Counsel, stated the changes are being made to clarify the appointment of alternate directors and to clean up Section 2.B.3 to allow alternates to attend Board meetings, but not closed sessions unless they are seated, as required by the Brown Act.

The proposed changes are shown below:

Section 2.B. Board of Directors

- (1) The Cities shall each appoint to the Board two designated directors from their respective City Council members and one or more alternate directors (which alternate directors are not required to be a City Council member). The Supervisor on the Los Angeles County Board of Supervisors who represents some or all of the Antelope Valley shall appoint to the Board two designated directors and one or more alternate directors. No person who receives the substance of his or her income from another transit operating agency or who receives from transit providers campaign contributions in excess of \$250 may be a director.
- (3) Alternate directors may attend all Board meetings. In the absence of a Party's designated director at a Board meeting, the alternate director for that Party shall be counted as part of the quorum if in attendance, and may vote on all matters coming before the Board at that meeting. Otherwise, alternate directors shall not be counted as part of the quorum at a Board meeting and may not vote on matters coming before the Board at a meeting.

Motion: (1) Approve the amended language to the AVTA JPA; and (2) submit the First Amendment of the Amended and Restated JPA to the Cities of Lancaster and Palmdale and Los Angeles County for their consideration and adoption.

Moved by Vice Chair Knippel, seconded by Director Carrillo

Vote: Motion Carried (6-0-0-0)

Yeas: Chairman Crist, Vice Chair Knippel, Directors Hofbauer,

Underwood-Jacobs, Flanagan, Carrillo

Board of Directors – Regular Meeting Unofficial Minutes September 25, 2018 Page 6

REPORTS AND ANNOUNCEMENTS (RA):

- RA 1 Report by the Executive Director/CEO Macy Neshati
 - Welcomed Martin Tompkins, Transdev's new General Manager. Mr.
 Tompkins provided a summary of his improvement plan.

MISCELLANEOUS BUSINESS - NON-AGENDA BOARD OF DIRECTORS ITEMS:

Director Hofbauer thanked staff for adding service to the EAFB Installation, Mojave Air and Space Port, The Spaceship Company, and Santa Clarita Industrial Center.

Chairman Crist detailed the Antelope Valley Air Quality Management District's role with providing grant funding for charging stations throughout the Antelope Valley.

ADJOURNMENT:

Chairman Crist adjourned the meeting at 10:40 a.m. to the Regular Meeting of the Board of Directors on October 23, 2018 at 10:00 a.m. in the Antelope Valley Transit Authority Community Room, 42210 6th Street West, Lancaster, CA.

PASSED, APPROVED, and ADOPTED this $23^{\text{rd}}\ \text{day}$ of OCTOBER, 2018

Marvin Crist, Chairman of the Board	
ATTEST:	
Karen S. Darr, Clerk of the Board	

Audio recordings of the Board of Directors Meetings are maintained in accordance with state law and AVTA's Records Retention Policy. Please contact the Clerk of the Board at (661) 729-2206 to arrange to review a recording.



DATE: October 23, 2018

TO: BOARD OF DIRECTORS

SUBJECT: Financial Reports for August and September 2018

RECOMMENDATION

That the Board of Directors receive and file the following financial reports for August and September 2018:

Payroll History Report for the month ended September 30, 2018 (Attachment A); Cash Disbursements Reports: one by vendor, and one by check number, for the month ended September 30, 2018 (Attachment B); Treasurer's Report for the month ended August 31, 2018 (Attachment C); Bank Statements for the one month ended September 30, 2018 (Attachment D)

FISCAL IMPACT

September Payroll: \$228,108

Cash Disbursements: \$2,414,128

BACKGROUND

To comply with the provisions required by Sections 37202, 37208 and 6505.5 of the Government Code, the Director of Finance and Administration in conjunction with the Controller, prepares the Payroll History Report, Cash Disbursements Report, Treasurer's Report, and bank statements for submittal to the Executive Director/CEO and Treasurer, who certifies the availability of funds for all the reports presented herein.

Financial Reports for August and September 2018 October 23, 2018 Page 2

Please note, future finance reports will include the Treasurer's Report quarterly rather than monthly. These reports are hereby submitted to the Board of Directors for ratification.

BUDGET TO ACTUAL SUMMARY NARRATIVE

This report was not available in time for the legal agenda posting, and will be brought to next month's meeting.

I, Macy Neshati, Executive Director and CEO of AVTA, declare that the attached reports are accurate and correct.

Prepared by:	Submitted by:		
Judy Vaccaro-Fry	Macy Neshati		
Director of Finance and Administration	Evacutiva Director/CFO		

Attachments:

- A Payroll History Report for the month ended September 30, 2018.
- B Cash Disbursements Report for the month ended September 30, 2018.
- C Treasurer's Report and Cash Flow Projection for the month of August 31, 2018.
- D Bank Statements for the one month ended September 30, 2018.



Antelope Valley Transit Authority

Distribution Report

Payroll Set: 01

Expense Range -

Payment Range 09/01/2018-09/30/2018

Amount

Payroll Departitient: COSTOWER SERVICE - COSTOWER	SERVICE
Fund: 100 - OPERATING FUND	

Expense

100-1ZZ-5-G1-9701212	Medicare ER	336.28
100-1ZZ-5-G1-9701413	CALPERS	2,639.56
100-2FF-5-G1-9401025	Utilities - Telephone & Fax	40.00
100-3FS-5-G1-9701001	FT- Regular Salaries	3,688.93
100-3FS-5-G1-9701007	FT- Holiday Pay	219.87
100-5CS-5-G1-9701001	FT- Regular Salaries	17,524.64
100-5CS-5-G1-9701004	FT- Paid Sick Leave	110.46
100-5CS-5-G1-9701005	FT- Paid Vacation Leave	486.34
100-5CS-5-G1-9701007	FT- Holiday Pay	855.68
100-5CS-5-G1-9701008	FT- Floating Holiday	304.48

Account Type Expense Total: 1,120.00 26,206.24

Fund 100 - OPERATING FUND Total: 1,120.00 26,206.24

Payroll Department CUSTOMER SERVICE - CUSTOMER SERVICE Total: 1,120.00 26,206.24

Payroll Department: EXEC SVC - EXECUTIVE SERVICES

Fund: 100 - OPERATING FUND

Expense

33,516.00	FT- Regular Salaries	100-1EX-5-G1-9701001
2,702.16	FT- Paid Vacation Leave	100-1EX-5-G1-9701005
2,386.44	FT- Holiday Pay	100-1EX-5-G1-9701007
760.20	FT- Floating Holiday	100-1EX-5-G1-9701008
1,000.00	Additional Compensation	100-1EX-5-G1-9701415
585.30	Medicare ER	100-1ZZ-5-G1-9701212
4,863.62	CALPERS	100-1ZZ-5-G1-9701413
65.00	Utilities - Telephone & Fax	100-2FF-5-G1-9401025

Account Type Expense Total: 640.00 45,878.72
Fund 100 - OPERATING FUND Total: 640.00 45,878.72

Payroll Department EXEC SVC - EXECUTIVE SERVICES Total: 640.00 45,878.72

Payroll Department: FINANCE - FINANCE

Fund: 100 - OPERATING FUND

Expense

• • • • •		
100-1EX-5-G1-9701001	FT- Regular Salaries	9,194.96
100-1EX-5-G1-9701002	Over Time- Company-wide	268.31
100-1EX-5-G1-9701004	FT- Paid Sick Leave	274.69
100-1EX-5-G1-9701005	FT- Paid Vacation Leave	562.30
100-1EX-5-G1-9701007	FT- Holiday Pay	655.05
100-1EX-5-G1-9701008	FT- Floating Holiday	429.80
100-1EX-5-G1-9702001	PT- Regular Salaries	1,946.71
100-1EX-5-G1-9702004	PT- Paid Sick Leave	215.43
100-1EX-5-G1-9702005	PT- Paid Vacation Leave	256.10
100-1EX-5-G1-9702007	PT- Holiday Pay	135.19
100-1EX-5-G1-9702008	PT- Floating Holiday	15.14
100-1ZZ-5-G1-9701212	Medicare ER	926.10
100-1ZZ-5-G1-9701217	State UI - ER	271.56
100-1ZZ-5-G1-9701413	CALPERS	8,078.07
100-2FF-5-G1-9401025	Utilities - Telephone & Fax	275.00
100-3FS-5-G1-9701001	FT- Regular Salaries	35,430.68
100-3FS-5-G1-9701004	FT- Paid Sick Leave	158.94
100-3FS-5-G1-9701007	FT- Holiday Pay	2,381.96

10/12/2018 7:36:52 PM Page 1 of 3

82,604.63

Distribution Report		Expense Range: - Payment	Range: 09/01/2	018-09/30/2018
				Amount
100-3FS-5-G1-9701008	FT- Floating Holiday			563.62
100-3FS-5-G1-9702001	PT- Regular Salaries			5,128.27
100-3FS-5-G1-9702004	PT- Paid Sick Leave			626.08
100-3FS-5-G1-9702005	PT- Paid Vacation Leave			325.08
100-3FS-5-G1-9702007	PT- Holiday Pay			319.97
100-5CS-5-G1-9701001	FT- Regular Salaries			4,699.12
100-5CS-5-G1-9701007	FT- Holiday Pay			280.08
		Account Type Expense Total:	1,765.50	73,418.21
		Fund 100 - OPERATING FUND Total:	1,765.50	73,418.21
		Payroll Department FINANCE - FINANCE Total:	1,765.50	73,418.21
Payroll Department: MAINTENANCE - Fund: 100 - OPERATING FUND Expense	MAINTENANCE			
100-1EX-5-G1-9701002	Over Time- Company-wide			1,401.22
100-1ZZ-5-G1-9701212	Medicare ER			1,064.66
100-1ZZ-5-G1-9701413	CALPERS			7,655.69
100-2FF-5-G1-9401025	Utilities - Telephone & Fax			460.00
100-2FF-5-G1-9701001	FT- Regular Salaries			56,803.73
100-2FF-5-G1-9701004	FT- Paid Sick Leave			2,421.78
100-2FF-5-G1-9701005	FT- Paid Vacation Leave			615.76
100-2FF-5-G1-9701007	FT- Holiday Pay			3,488.86
100-2FF-5-G1-9701008	FT- Floating Holiday			950.73
100-2FF-5-G1-9702001	PT- Regular Salaries			3,124.29
100-2FF-5-G1-9702007	PT- Holiday Pay			168.87
100-2FF-5-G1-9702008	PT- Floating Holiday			84.24
100-5CS-5-G1-9701001	FT- Regular Salaries			4,119.28
100-5CS-5-G1-9701007	FT- Holiday Pay			245.52
		Account Type Expense Total:	2,851.25	82,604.63
		Fund 100 - OPERATING FUND Total:	2,851.25	82,604.63

Payroll Department MAINTENANCE - MAINTENANCE Total: 2,851.25

10/12/2018 7:36:52 PM Page 2 of 3

Fund Summary

 Fund
 Units
 Amount

 100-OPERATING FUND
 6,376.75
 228,107.80

 Grand Total:
 6,376.75
 228,107.80

10/12/2018 7:36:52 PM Page 3 of 3



Antelope Valley Transit Authority

Cash Disbursements Report CC 2.B

By Vendor Name
Payment Dates 09/01/2018 - 09/30/2018

Payment Number	Payment Date	Description (Item)	Account Number		Amount
Vendor: V0944 - AGILITY	RECOVERY SOLUTIONS INC.				
23967	09/12/2018	AVTA Contract No. 2013-49-Sept 201	8 100-2FF-5-G1-9401012	\$	230.00
		Vendor V0944 -	AGILITY RECOVERY SOLUTIONS INC. Total:	\$	230.00
Vendor: V0753 - Americ	an Heritage Life Ins.				
23937	09/06/2018	Employee Paid Extended Benefits	100-000-2-B1-4011019	\$	409.28
23968	09/12/2018	Employee Paid Extended Benefits	100-000-2-B1-4011019	\$	409.28
23968	09/12/2018	Employee Paid Extended Benefits	100-000-2-B1-4011019	\$	409.28
24011	09/26/2018	Employee Paid Extended Benefits	100-000-2-B1-4011019	\$	409.28
			r V0753 - American Heritage Life Ins. Total:	\$	1,637.12
Vendor: V0363 - Americ	an Red Cross				
23990	09/20/2018	Blanket-American Red Cross First Aid	/(100-1EX-5-G1-9501019	\$	810.00
			Vendor V0363 - American Red Cross Total:	\$	810.00
Vendor: V0135 - Aramai	rk Uniform Services				
23938	09/06/2018	Uniform supply	100-2FF-5-G1-9411038	\$	278.18
23969	09/12/2018	Uniform supply	100-2FF-5-G1-9411038	¢	233.22
24012	09/26/2018	Uniform supply	100-2FF-5-G1-9411038	ب د	225.23
		• • •	100-2FF-5-G1-9411038	ې د	
24012	09/26/2018	Uniform supply		\$ ¢	252.55
24012	09/26/2018	Uniform supply	100-2FF-5-G1-9411038	\$	232.55
		Vendo	or V0135 - Aramark Uniform Services Total:	\$	1,221.73
Vendor: V0441 - At&T C					
23970	09/12/2018	Phone, as of 8/20/2018	100-2FF-5-G1-9401025	\$	719.78
24013	09/26/2018	Telephone service, as of 9/20/2018	100-2FF-5-G1-9401025	\$	707.64
			Vendor V0441 - At&T Calnet Total:	\$	1,427.42
Vendor: V0244 - AT&T N	Nobility				
23971	09/12/2018	Mobile charges-7/07/18-8/6/18	100-2FF-5-G1-9401025	\$	332.90
24014	09/26/2018	Wireless service, 8/7/18-9/6/18	100-2FF-5-G1-9401025	\$	395.62
			Vendor V0244 - AT&T Mobility Total:	\$	728.52
Vendor: V0719 - AV Mai	il n More				
23991	09/20/2018	Phone line reimbursement-March-Ap	ori 100-3FS-5-G1-9501037	\$	100.00
			Vendor V0719 - AV Mail n More Total:	\$	100.00
Vendor: V0013 - AV Pres	ss				
23972	09/12/2018	AVTA Contract No. 2019-08 - Genera	I N 100-3FS-5-G1-9501002	\$	399.28
23972	09/12/2018	AVTA Contract No. 2019-08 - Genera		\$	399.28
23972	09/12/2018	Ad in AV Press for Grants Coordinato		\$	263.41
23372	03/12/2010	714 III 714 TTESS TOT Grants coordinate	Vendor V0013 - AV Press Total:	\$	1,061.97
Vendor: V1303 - AV Wel	h Designs			•	•
23939	09/06/2018	Contract 2019-27 Website Maintena	nc 100-1FX-5-G1-9501031	\$	700.00
23333	03/00/2010	Contract 2019 27 Website Maintenan	Vendor V1303 - AV Web Designs Total:		700.00
Vandam VOOCO Avail Te	achualaciae Iua			•	
Vendor: V0960 - Avail To 23973		Fadditional AVAII units FOW comple	t- COO 1 VV F 11 000007F	ć	22.645.00
239/3	09/12/2018	5 additional AVAIL units-50% comple		\$	33,645.00 33,645.00
		ve	ndor V0960 - Avail Technologies, Inc. Total:	\$	33,045.00
Vendor: V1213 - Baas Er	•				
23992	09/20/2018	Phone line reimbursement-July 2018	100-3FS-5-G1-9501037	\$	50.00
23992	09/20/2018	Phone line reimbursement-August 20	01 100-3FS-5-G1-9501037	\$	50.00
			Vendor V1213 - Baas Enterprises Total:	\$	100.00
Vendor: V0239 - BOHN'S	S Printing				
24015	09/26/2018	TEMP BUS STOP SIGNS	100-1EX-5-G1-9501018	\$	372.30
			Vendor V0239 - BOHN'S Printing Total:	\$	372.30
Vendor: V0762 - Boot Ba	arn				
23940	09/06/2018	Safety Toe Footwear	100-2FF-5-G1-9411038	\$	170.95
		•		•	

10/15/2018 1:15:10 PM Page 2 of 7

Cash Disbursements Report CC 2.E		Payment Dates:	09/01/20	18 - 09/30/2018
Payment Number Payment Date	Description (Item)	Account Number		Amount
24016 09/26/2018	safety toe footwear	100-2FF-5-G1-9411038	\$	229.10
		Vendor V0762 - Boot Barn Total:	\$	400.05
Vendor: V0149 - Brinks Incorporated				
23993 09/20/2018	AVTA Contract No. 2019-14-Suppl S	Sept 100-3FS-5-G1-9501024	\$	51.44
23993 09/20/2018	AVTA Contract No. 2019-14-Suppl-	Aug 100-3FS-5-G1-9501024	\$	91.42
23993 09/20/2018	AVTA Contract No. 2019-14-Sept 20	018 100-3FS-5-G1-9501024	\$	650.67
		Vendor V0149 - Brinks Incorporated Total:	\$	793.53
Vendor: V1139 - California Choice				
23941 09/06/2018	C Konisek Health Insurance-COBRA	(Oci 100-000-2-B1-4011013	\$	903.15
23941 09/06/2018	Group Health Insurance (EE)- Oct 2		\$	4,570.61
23941 09/06/2018	Group Health Insurance (ER)- Oct 2		\$	26,017.51
		Vendor V1139 - California Choice Total:	\$	31,491.27
Vendor: V0723 - Canon Solutions America				
23974 09/12/2018	Customer Service Canpon C5051 Co		\$	261.58
	Ver	ndor V0723 - Canon Solutions America Total:	\$	261.58
Vendor: V0416 - Carquest of Lancaster #7305	_ ,,			
23975 09/12/2018	Full synthetic oil	100-2FF-5-G1-9411038	\$	36.65
24017 09/26/2018	Brake pads for vehicle#216	100-2FF-5-G1-9411038	\$	70.07
	Vendo	or V0416 - Carquest of Lancaster #7305 Total:	\$	106.72
Vendor: V1136 - CDW-G				
23942 09/06/2018	Laptop Docking	600-1XX-5-J1-9921005	\$	551.27
23976 09/12/2018	Fujitsu fi 7160 Document Scanner v		\$	2,508.93
23976 09/12/2018	Dell OptiPlex 7060SFF	600-1XX-5-J1-9921005	\$	7,970.72
23976 09/12/2018	Fujitsu fi 7160 Warranty - 3 Year Ac		\$	338.46
23976 09/12/2018	Dell Optiplex Warranty: 5 Year Pros		\$	717.12
		Vendor V1136 - CDW-G Total:	\$	12,086.50
Vendor: V0472 - City of Culver City 23994 09/20/2018	LACMOA Sponsorship	100-5CS-5-G1-9501039	¢	500.00
23334 03/20/2018	LACINIOA Sponsorship	Vendor V0472 - City of Culver City Total:	\$ \$	500.00
Vendor: V0812 - DeeAnna Cason		,		
23977 09/12/2018	refund-DAR tickets	100-000-4-D1-6001400	\$	6.00
23977 09/12/2018	Lunch at Edwards Air force Base	100-1EX-5-G1-9501019	\$	18.98
23977 09/12/2018	Lancaster Chamber meeting	100-1EX-5-G1-9501019	\$	25.00
23977 09/12/2018	Lunch/staff meeting	100-1EX-5-G1-9501019	\$	65.26
23977 09/12/2018	AV Hispanic Chamber luncheon	100-1EX-5-G1-9501019	\$	20.00
23977 09/12/2018	Frames-10 year employees	100-3FS-5-G1-9501009	\$	8.76
23977 09/12/2018	Frames-agency recognition	100-3FS-5-G1-9501009	\$	17.52
23377	Traines agency recognition	Vendor V0812 - DeeAnna Cason Total:	\$	161.52
Vendor: V0490 - Desert Haven Enterprises				
23995 09/20/2018	Table Sponsorship-Baja Bash and 6	tick 100-5CS-5-G1-9501039	\$	500.00
	Vei	ndor V0490 - Desert Haven Enterprises Total:	\$	500.00
Vendor: V0646 - DSL Extreme				
Vendor: V0646 - DSL Extreme 24018 09/26/2018	Internet service-Aug 2018	100-2FF-5-G1-9401025	\$	52.83
	Internet service-Aug 2018 Internet service-Sept 2018	100-2FF-5-G1-9401025 100-2FF-5-G1-9401025	\$ \$	
24018 09/26/2018				52.83
24018 09/26/2018	Internet service-Sept 2018	100-2FF-5-G1-9401025	\$	52.83
24018 09/26/2018 24018 09/26/2018	Internet service-Sept 2018 s Employee screening	100-2FF-5-G1-9401025 Vendor V0646 - DSL Extreme Total: 100-3FS-5-G1-9501027	\$ \$ \$	52.83 105.66 83.10
24018 09/26/2018 24018 09/26/2018 Vendor: V0676 - Employment Screening Resource	Internet service-Sept 2018 s Employee screening	100-2FF-5-G1-9401025 Vendor V0646 - DSL Extreme Total:	\$ \$	52.83 105.66 83.10
24018 09/26/2018 24018 09/26/2018 Vendor: V0676 - Employment Screening Resource 23996 09/20/2018 Vendor: V0046 - Federal Express	Internet service-Sept 2018 s Employee screening Vendor V06	100-2FF-5-G1-9401025 Vendor V0646 - DSL Extreme Total: 100-3FS-5-G1-9501027 i76 - Employment Screening Resources Total:	\$ \$ \$	52.83 105.66 83.10 83.10
24018 09/26/2018 24018 09/26/2018 Vendor: V0676 - Employment Screening Resource 23996 09/20/2018 Vendor: V0046 - Federal Express 23978 09/12/2018	Internet service-Sept 2018 s Employee screening Vendor V06 Shipping charges	100-2FF-5-G1-9401025 Vendor V0646 - DSL Extreme Total: 100-3FS-5-G1-9501027 376 - Employment Screening Resources Total: 100-3FS-5-G1-9501010	\$ \$ \$ \$	52.83 105.66 83.10 83.10 58.81
24018 09/26/2018 24018 09/26/2018 Vendor: V0676 - Employment Screening Resource 23996 09/20/2018 Vendor: V0046 - Federal Express 23978 09/12/2018 23943 09/06/2018	Internet service-Sept 2018 s Employee screening Vendor V06 Shipping charges Shipping charges	100-2FF-5-G1-9401025 Vendor V0646 - DSL Extreme Total: 100-3FS-5-G1-9501027 576 - Employment Screening Resources Total: 100-3FS-5-G1-9501010 100-3FS-5-G1-9501010	\$ \$ \$	52.83 105.66 83.10 83.10 58.81 38.54
24018 09/26/2018 24018 09/26/2018 Vendor: V0676 - Employment Screening Resource 23996 09/20/2018 Vendor: V0046 - Federal Express 23978 09/12/2018 23943 09/06/2018 23978 09/12/2018	s Employee screening Vendor V06 Shipping charges Shipping charges Shipping charges Shipping charges	100-2FF-5-G1-9401025 Vendor V0646 - DSL Extreme Total: 100-3FS-5-G1-9501027 576 - Employment Screening Resources Total: 100-3FS-5-G1-9501010 100-3FS-5-G1-9501010 100-3FS-5-G1-9501010	\$ \$ \$ \$	52.83 105.66 83.10 83.10 58.81 38.54 116.02
24018 09/26/2018 24018 09/26/2018 Vendor: V0676 - Employment Screening Resource 23996 09/20/2018 Vendor: V0046 - Federal Express 23978 09/12/2018 23943 09/06/2018 23978 09/12/2018 23997 09/20/2018	s Employee screening Vendor V06 Shipping charges Shipping charges Shipping charges Shipping charges Shipping charges Shipping charges	100-2FF-5-G1-9401025 Vendor V0646 - DSL Extreme Total: 100-3FS-5-G1-9501027 376 - Employment Screening Resources Total: 100-3FS-5-G1-9501010 100-3FS-5-G1-9501010 100-3FS-5-G1-9501010 100-3FS-5-G1-9501010	\$ \$ \$ \$ \$	52.83 105.66 83.10 83.10 58.81 38.54 116.02 41.76
24018 09/26/2018 24018 09/26/2018 Vendor: V0676 - Employment Screening Resource 23996 09/20/2018 Vendor: V0046 - Federal Express 23978 09/12/2018 23943 09/06/2018 23978 09/12/2018	s Employee screening Vendor V06 Shipping charges Shipping charges Shipping charges Shipping charges	100-2FF-5-G1-9401025 Vendor V0646 - DSL Extreme Total: 100-3FS-5-G1-9501027 576 - Employment Screening Resources Total: 100-3FS-5-G1-9501010 100-3FS-5-G1-9501010 100-3FS-5-G1-9501010	\$ \$ \$ \$	52.83 52.83 105.66 83.10 83.10 58.81 38.54 116.02 41.76 116.30

10/15/2018 1:15:10 PM Page 3 of 7

10/15/2016 1.15.10 PW					rage 3 01 7
Cash Disbursements Repo	ort CC 2.E		Payment Dates:	09/01/2018	- 09/30/2018
Payment Number	Payment Date	Description (Item)	Account Number		Amount
Vendor: V1247 - Fleet-Net	t Corporation				
23979	09/12/2018	Fleet Managment Software Contract	21600-1XX-5-J1-9910004	\$	1,155.45
		\	/endor V1247 - Fleet-Net Corporation Total:	\$	1,155.45
Vendor: V1307 - Fluidium	Concepts, LLC				
24020	09/26/2018	one unit NM2700 price also includes	s in 100-2FF-5-G1-9411038	\$	1,587.75
		•	endor V1307 - Fluidium Concepts, LLC Total:		1,587.75
Vendor: V1277 - Frank's R	adio Service Inc.				
24021	09/26/2018	Radios for route expansion	100-2FF-5-G1-9411038	\$	2,343.30
24021	09/26/2018	mounts	100-2FF-5-G1-9411038	\$	140.16
24021	09/26/2018	coax and terminations	100-2FF-5-G1-9411038	\$	48.14
24021	09/26/2018	Kenwood rapid chargers	600-1XX-5-J1-9921005	\$	64.61
		• =	dor V1277 - Frank's Radio Service Inc. Total:	\$	2,596.21
Vendor: V0879 - Fresno Ir	rigation District				
23980	09/12/2018	Tyler users Group Meeting	100-1EX-5-G1-9501035	\$	650.00
	, ,	, , ,	ndor V0879 - Fresno Irrigation District Total:	\$	650.00
Vendor: V0194 - Frontier	Communications		•		
23981	09/12/2018	Telephone, 8/13/18-9/12/18	100-2FF-5-G1-9401025	\$	461.91
24022	09/26/2018	Telephone, 9/13/18-10/12/18	100-2FF-5-G1-9401025	\$	470.17
21022	03/20/2010		dor V0194 - Frontier Communications Total:	\$	932.08
Vendor: V1308 - Genuine	Duby Dhatagraphy Ctudia				
23998	09/20/2018	Photography for EAFB Marketing	100-1EX-5-G1-9501003	¢	475.00
23996	03/20/2018		B - Genuine Ruby Photography Studio Total:	\$	475.00
Vandam V0701 Cataba N	Andin Haldinan H.C	3 3 3 3 3 3 3 3 3 3 3 3 3 3 3 3 3 3 3 3	continue nazy i notograpiny ctatalo rotali	*	
Vendor: V0701 - Gotcha N	-	AV Callaga Kingly Advantising Contra	+ 100 15V F C1 0501003	¢	245.00
23944 23944	09/06/2018 09/06/2018	AV College Kiosk Advertising Contract AV College Kiosk Advertising Contract		\$ \$	315.00 315.00
23944	09/06/2018	AV College Klosk Advertising Contract AV College Klosk Advertising Contract		ې د	315.00
23344	03/00/2018	_	or V0701 - Gotcha Media Holdings LLC Total:	\$	945.00
Vandam V0125 Cusinasu				*	5 .5.00
Vendor: V0125 - Grainger 23982	09/12/2018	Coroundriver set sletted shilling	100 255 5 61 0411029	¢	104.57
23945	09/06/2018	Screwdriver set, slotted, phillips Lockable key cabinet and batteries	100-2FF-5-G1-9411038 100-2FF-5-G1-9411038	\$ \$	98.76
23945	09/06/2018	Lockable key cabinet and batteries	100-2FF-5-G1-9411038	¢	49.60
23982	09/12/2018	Hobby knife, art knife	100-2FF-5-G1-9411038	\$	34.17
24023	09/26/2018	bulletin board	100-2FF-5-G1-9411038	\$	230.75
21023	03/20/2010	Sanctin Soura	Vendor V0125 - Grainger Total:	\$	517.85
Vandar: V02/11 High Das	ort Modical Group		•		
Vendor: V0241 - High Des 23999	09/20/2018	2018 HDMG Senior Expo	100-5CS-5-G1-9501029	\$	425.00
23333	03/20/2018	•	or V0241 - High Desert Medical Group Total:		425.00
Vandam V0474 Insight F	Nahilia Cantan			*	
Vendor: V0474 - Insight- F 23983	09/12/2018	Microsoft Natural Ergonomic Kouhor	ore 600 1VV E I1 003100E	ċ	87.60
24000	09/20/2018	Microsoft Natural Ergonomic Keyboo Dell Poweredge R440 Server	600-1XX-5-J1-9921005	\$ \$	26,280.00
24000	09/20/2018	Lenovo ThinkPad Topload Case	600-1XX-5-J1-9921005	\$	27.10
24000	09/20/2018	Lenovo On-site Repair for ThinkPad		\$	62.00
24000	09/20/2018	EWR Fee	600-1XX-5-J1-9921005	\$	5.00
24000	09/20/2018	Dell Optiplex 7060 SFF Workstation	600-1XX-5-J1-9921005	\$	5,913.00
24000	09/20/2018	Lenovo ThinkPad T480	600-1XX-5-J1-9921005	\$	1,587.75
24024	09/26/2018	APC Network Management Card 2 w		\$	427.05
24024	09/26/2018	APC Smart-UPS SRT 3000VA RM UPS		\$	2,443.26
			Vendor V0474 - Insight- Public Sector Total:	\$	36,832.76
Vendor: V1057 - IntelliRid	e				
24025	09/26/2018	August 2018 ETP Service	100-2FF-5-G1-9401031	\$	8,696.46
24025	09/26/2018	August 2018 DAR Fare Coupons	100-000-4-D1-6001400	\$	3,152.00
24025	09/26/2018	Dial-a-ride Service, August 2018	100-000-4-D1-6001400	\$	(11,753.00)
24025	09/26/2018	Dial-a-ride Service, August 2018	100-2FF-5-G1-9001014	\$	145,247.20
		. 5	Vendor V1057 - IntelliRide Total:	\$	145,342.66
				-	- "

10/15/2018 1:15:10 PM Page 4 of 7

10/15/2016 1.15.10 PW					Page 4 01 7
Cash Disbursements Repor	rt CC 2.E		Payment Dates:	09/01/20	018 - 09/30/2018
Payment Number	Payment Date	Description (Item)	Account Number		Amount
Vendor: V0057 - Interior P	lant Designs				
23946	09/06/2018	Plant Maintenance/Service	100-2FF-5-G1-9401005	\$	220.00
			Vendor V0057 - Interior Plant Designs Total:	\$	220.00
Vendor: V0492 - Interstate	Battery System				
24001	09/20/2018	Replacement batteries for cordles	ss Rot 100-2FF-5-G1-9411038	\$	1,924.21
		Ve	endor V0492 - Interstate Battery System Total:	\$	1,924.21
Vendor: V0157 - Iron Mou	ntain Records Mgmt Inc				
23984	09/12/2018	Offsite shred service	100-2FF-5-G1-9401005	\$	173.40
		Vendor V	0157 - Iron Mountain Records Mgmt Inc Total:	\$	173.40
Vendor: V0250 - L.A. Coun	ty Waterworks				
23947	09/06/2018	Utilites- Water-6/14/18-8/16/18	100-2FF-5-G1-9401024	\$	627.42
23947	09/06/2018	Utilites- Water-6/14/18-8/16/18	100-2FF-5-G1-9401024	\$	309.96
23947	09/06/2018	Utilites- Water-6/14/18-8/16/18	100-2FF-5-G1-9401024	\$	926.57
			Vendor V0250 - L.A. County Waterworks Total:	\$	1,863.95
Vendor: V0627 - LA County	y Fire Department				
23948	09/06/2018	Annual fees L.A. County Fire Dept	. (Cur 100-2FF-5-G1-9401010	\$	2,646.00
			ndor V0627 - LA County Fire Department Total:	\$	2,646.00
Vendor: V0288 - LA County	v Sheriff Dept				
23949	09/06/2018	AVTA Contract No. 2018-22 - Law	Enfo 100-5CS-5-G1-9501034	\$	6,584.91
24026	09/26/2018	AVTA Contract No. 2018-22 - Law		\$	6,584.91
24020	03/20/2018	AVIA CONTract No. 2010-22 - Law	Vendor V0288 - LA County Sheriff Dept Total:	\$	13,169.82
Vandan V4407 I DB4 Cana	lii.a.a. laa		render rozes Ex county sherm bept rotan	Ÿ	10,103.02
Vendor: V1107 - LPM Cons	•	AVTA Control No. 2015 12 Box	A -1400 3FC F C4 0F04037		2 004 50
23950	09/06/2018	AVTA Contract No. 2015-12 - Drug		\$	2,091.50
			Vendor V1107 - LPM Consulting Inc. Total:	\$	2,091.50
Vendor: V1302 - Macy Nes					
23951	09/06/2018	Lunch reimbursements	100-1EX-5-G1-9501019	\$	206.65
23951	09/06/2018	Car Allowance, Sept 2018	100-1EX-5-G1-9701415	\$	600.00
24002	09/20/2018	Reimbursement-Altoona Testing/		\$	1,241.87
			Vendor V1302 - Macy Neshati Total:	\$	2,048.52
Vendor: V0720 - Mail Ame	rica 2- Palmdale				
23985	09/12/2018	LIFE Coupons for August 2018	100-3FS-5-G1-9501037	\$	224.00
24003	09/20/2018	Phone line reimbursement-Augus	t 201 100-3FS-5-G1-9501037	\$	50.00
		Ve	endor V0720 - Mail America 2- Palmdale Total:	\$	274.00
Vendor: V0916 - Mail Ame	erica 3				
24004	09/20/2018	Phone line reimbursement-May 2	018-J100-3FS-5-G1-9501037	\$	150.00
			Vendor V0916 - Mail America 3 Total:	\$	150.00
Vendor: V1143 - McKeon (Group				
24027	09/26/2018	Advocacy Services-July 2018	100-1EX-5-G1-9501015	\$	5,000.00
24027	09/26/2018	Advocacy Services-August 2018	100-1EX-5-G1-9501015	\$	10,000.00
		, 5	Vendor V1143 - McKeon Group Total:	\$	15,000.00
Vendor: V0783 - Mobile Re	elav Associates				
23952	09/06/2018	commuter radio repeater service	Δυσ 1100-2FF-5-G1-9411038	\$	1,224.30
23952	09/06/2018	Commuter radio repeater service	_	\$	1,224.30
23332	03/00/2018	•	Vendor V0783 - Mobile Relay Associates Total:	\$	2,448.60
Marila MOEAA AARI'a da	4		Tender 10705 Mobile Relay / 1550clates Fotali	Ÿ	2,440.00
Vendor: V0544 - Motion In	09/12/2018	H/A 2/0v22 1/2 6NAAV	100 355 5 61 0411039	ċ	92.26
23986	09/12/2018	H/A 3/8x22-1/2 6M4K	100-2FF-5-G1-9411038	\$	83.36
			Vendor V0544 - Motion Industries Total:	\$	83.36
Vendor: V1054 - Ollivier Co	- -				
23953	09/06/2018	vehicle gate transponders	100-2FF-5-G1-9411038	\$	2,439.66
			Vendor V1054 - Ollivier Corporation Total:	\$	2,439.66
Vendor: V0987 - OPSEC Sp	ecialized Protection				
23954	09/06/2018	AVTA Contract No. 2013-056 - Sec	-	\$	4,715.00
		Vend	or V0987 - OPSEC Specialized Protection Total:	\$	4,715.00

10/15/2018 1:15:10 PM Page 5 of 7

10/15/2018 1:15:10 PM					Page 5 of 7
Cash Disbursements Report (CC 2.E		Payment Dates	i: 09/01/2	2018 - 09/30/2018
Payment Number	Payment Date	Description (Item)	Account Number		Amount
Vendor: V0688 - Our Weekly	•	. , ,			
24028	09/26/2018	AVTA Contract No. 2019-09 - Minori	ity 100-3FS-5-G1-9501002	\$	315.00
	55, -5, -5-5		ndor V0688 - Our Weekly Publications Total		315.00
Vendor: V1238 - Passantino	Andersen Communicatio		•	•	
23955	09/06/2018	AVTA Contract No. 2019-05 - Comm	Sr: 100-1FX-5-G1-9501013	\$	3,995.00
23333	03/00/2010		antino Andersen Communications LLC Total	_	3,995.00
Vanden V1200 BETDOLEUN	A FOLUDATAL CONCEDU			*	5,555.00
Vendor: V1200 - PETROLEUM	•	-	100 355 5 61 0401005	٠	650.00
24005	09/20/2018	Annual Vapor Recovery Testing	100-2FF-5-G1-9401005 MENT CONSTRUCTION SERIVCES, INC. Total:	\$: \$	650.00 650.00
		Vendor VI200 - PETROLLOW EQUIP	WIENT CONSTRUCTION SERVCES, INC. Total		030.00
Vendor: V0078 - Pinnacle Pet					
23956	09/06/2018	Fuel, August 2018	100-2FF-5-G1-9201003	\$	22,623.22
23956	09/06/2018	Fuel, August 2018	100-2FF-5-G1-9201003	\$	22,913.38
23956	09/06/2018	Fuel, August 2018	100-2FF-5-G1-9201003	\$	13,587.16
23956	09/06/2018	Fuel, August 2018	100-2FF-5-G1-9201003	\$	9,274.32
23956	09/06/2018	Fuel, August 2018	100-2FF-5-G1-9201003	\$	22,648.13
23956	09/06/2018	Fuel, August 2018	100-2FF-5-G1-9201003	\$	22,386.49
23956	09/06/2018	Fuel, August 2018	100-2FF-5-G1-9201003	\$	22,598.39
24006	09/20/2018	Fuel, August 2018	100-2FF-5-G1-9201003	\$	23,398.72
24006	09/20/2018	Fuel, September 2018	100-2FF-5-G1-9201003	\$	23,218.02
24029	09/26/2018	Fuel, September 2018	100-2FF-5-G1-9201003	\$	23,559.58
24029	09/26/2018	Fuel, September 2018	100-2FF-5-G1-9201003	\$	23,216.32
24029	09/26/2018	Fuel, September 2018	100-2FF-5-G1-9201003	\$	9,802.21
24029	09/26/2018	Fuel, September 2018	100-2FF-5-G1-9201003	\$	15,208.76
24006	09/20/2018	Fuel, August 2018	100-2FF-5-G1-9201003	\$	23,062.72
24006	09/20/2018	Fuel, August 2018	100-2FF-5-G1-9201003	\$	23,271.27
24006	09/20/2018	Fuel, September 2018	100-2FF-5-G1-9201003	\$	23,470.42
24029	09/26/2018	Fuel, September 2018	100-2FF-5-G1-9201003	\$	23,269.75
		V	endor V0078 - Pinnacle Petroleum Inc Total	: \$	347,508.86
Vendor: V1092 - Remix Softw	vare, Inc.				
23957	09/06/2018	Remix Scheduling License Year 2	100-2FF-5-G1-9401012	\$	64,000.00
			Vendor V1092 - Remix Software, Inc. Total	: \$	64,000.00
Vendor: V1095 - Satmodo					
24030	09/26/2018	AVTA Contract No. 2019-07 - Sat Ph	on(100-2FF-5-G1-9401009	\$	2,219.04
			Vendor V1095 - Satmodo Total:	: \$	2,219.04
Vendor: V0743 - SHI- Softwar	re Hardware Integration				
23987	09/12/2018	Dell USB-C to Ethernet Adapter	600-1XX-5-J1-9910003	\$	37.33
24031	09/26/2018	Dell E525w Black Toner Cartridge	100-2FF-5-G1-9401009	\$	203.96
24031	09/26/2018	Dell E525w Magenta Toner Cartridge		\$	204.20
24031	09/26/2018	Dell E525w Yellow Toner Cartridge	100-2FF-5-G1-9401009	\$	208.23
24031	09/26/2018	Dell E525w Cyan Toner Cartridge	100-2FF-5-G1-9401009	\$	208.24
21031	03/20/2010	,	- SHI- Software Hardware Integration Total:	: \$	861.96
Vandari VOCAO Cinalain P. C.	ting O. Litha Ir-	12		*	202.30
Vendor: V0649 - Sinclair Prin	=	Totalis	100 1EV F C1 0F01010	ć	2 507 40
24032	09/26/2018	Trackit	100-1EX-5-G1-9501018	\$	2,587.49
24032	09/26/2018	commuter	100-1EX-5-G1-9501018	\$	2,543.69
24032	09/26/2018	Transit	100-1EX-5-G1-9501018	Ş	5,171.69
24032	09/26/2018	route 8 insert	100-1EX-5-G1-9501018	\$	2,237.09
24032	09/26/2018	route 8 insert	100-1EX-5-G1-9501018	\$	2,237.09
		Vendor	V0649 - Sinclair Printing & Litho., Inc. Total	: \$	14,777.05
Vendor: V0403 - Southern Ca					
23958	09/06/2018	Ebus Electricity-BILLING CORRECTIO		\$	111,964.08
23958	09/06/2018	Utilities-Electricity 7/19/18-8/17/18	100-2FF-5-G1-9401021	\$	7,338.01
23988	09/12/2018	Ebus electricity-July 29-August 28/2	01{100-2FF-5-G1-9201010	\$	50,111.15
23958	09/06/2018	Ebus Electricity-adjustment	100-2FF-5-G1-9201010	\$	2.76
23988	09/12/2018	2 PMC's 5576540 & 5576546 EV Loa	d-/100-2FF-5-G1-9201012	\$	5,653.35
24033	09/26/2018	Ebus electricity-Palmdale Clocktowe	er P 100-2FF-5-G1-9201010	\$	428.00
24033	09/26/2018	Electricity-8/17/18-9/18/18	100-2FF-5-G1-9401021	\$	8,344.51
		Vend	or V0403 - Southern California Edison Total	: \$	183,841.86
				•	•

10/15/2018 1:15:10 PM Page 6 of 7

Cash Disbursements Repor	rt CC 2.E		Payment Dates:	09/01/2	018 - 09/30/2018
Payment Number	Payment Date	Description (Item)	Account Number		Amount
Vendor: V0493 - Standard	Insurance Company				
23959	09/06/2018	Vision Insurance Premium- Sept 2018	3 (100-000-2-B1-4011016	\$	9.92
23959	09/06/2018	Vision Insurance Premium (EE)- Sept	2(100-000-2-B1-4011016	\$	132.19
23959	09/06/2018	Vision Insurance Premium (ER)-Sept 2	2C 100-1ZZ-5-G1-9701616	\$	517.85
23959	09/06/2018	Dental Insurance Premium- Sept 201	8 100-000-2-B1-4011014	\$	63.48
23959	09/06/2018	Dental Insurance Premium (EE)- Sept		\$	951.93
23959	09/06/2018	Dental Insurance Premium (ER)- Sept		\$	3,410.83
		. , .	0493 - Standard Insurance Company Total:	\$	5,086.20
Vendor: V0477 - Standard	Insurance Company				
24034	09/26/2018	Life	100-1ZZ-5-G1-9701811	\$	389.90
24034	09/26/2018	HADV Premium	100-1ZZ-5-G1-9701811	\$	39.00
24034	09/26/2018	Short Term Disability	100-1ZZ-5-G1-9701812	\$	1,294.48
24034	09/26/2018	Long Term Disability	100-1ZZ-5-G1-9701813	\$	802.92
24034	09/26/2018	AD&D	100-12Z-5-G1-9701814	¢	77.98
24034	03/20/2018		/0477 - Standard Insurance Company Total:	\$	2,604.28
Vendor: V1170 - Stradling	Vacca Carleon P Davith A I		5477 Standard Insurance Company Total	•	2,004.20
_	· · · · · · · · · · · · · · · · · · ·	-	100 1EV F C1 0F0100F	ċ	4 OOF 19
24007	09/20/2018	General service-July 2018	100-1EX-5-G1-9501005	\$	4,005.18
24007	09/20/2018	PERB Dispute, July 2018	100-1EX-5-G1-9501005	\$	401.50
24007	09/20/2018	Special Litigation, July 2018	100-1EX-5-G1-9501005	\$	1,361.48
24007	09/20/2018	Eco Energy Solutions, July 2018	100-1EX-5-G1-9501005	\$	181.00
		Vendor V1170 - Stradling Yocca Carlson	& Rauth, A Professional Corporation Total:	\$	5,949.16
Vendor: V1216 - Taft Electr	ric Company				
23960	09/06/2018	Contract 2018-10 SSOMP Inductive C	h։ 600-1XX-5-J1-9909085	\$	93,755.72
		v	endor V1216 - Taft Electric Company Total:	\$	93,755.72
Vendor: V0981 - TASC					
24035	09/26/2018	FSA-Admin & Renewal fees- FY 2019	100-1EX-5-G1-9501034	\$	2,496.48
			Vendor V0981 - TASC Total:	\$	2,496.48
Vendor: V0103 - TCW Syste	ome Inc				
23961	09/06/2018	Local radio repeater convices	100-2FF-5-G1-9401038	ċ	500.00
		Local radio repeater services		\$ \$	
24036	09/26/2018	Local radio repeater services	100-2FF-5-G1-9411038	\$	500.00
			Vendor V0103 - TCW Systems, Inc. Total:	Þ	1,000.00
Vendor: V0505 - The Custo	mer Service Experts				
24008	09/20/2018	Phone line reimbursement-Aug 2018	100-3FS-5-G1-9501037	\$	50.00
24008	09/20/2018	Phone line reimbursement-July 2018	100-3FS-5-G1-9501037	\$	50.00
		Vendor V	0505 - The Customer Service Experts Total:	\$	100.00
Vendor: V0405 - The Gas C	ompany				
23962	09/06/2018	Utilities-Gas, 7/18/18-816/18	100-2FF-5-G1-9401022	\$	340.89
			Vendor V0405 - The Gas Company Total:	\$	340.89
Vendor: V0904 - Time War	ner/Spectrum Business				
23989	09/12/2018	Cable Service 9/11/18-10/10/18	100-2FF-5-G1-9401025	\$	252.06
23989	09/12/2018	Internet Service, 9/13/18-10/12/18	100-2FF-5-G1-9401025	\$	1,365.00
25565	03/12/2010		04 - Time Warner/Spectrum Business Total:	\$	1,617.06
Vandam VO3E3 Transdam	I.a.a		,	*	_,0
Vendor: V0252 - Transdev,		Community December Standby Ave 20	1(100 355 5 64 0001013	ċ	167.22
24037	09/26/2018	Commuter Recovery Standby-Aug 20		\$	167.33
24037	09/26/2018	Metrolink Assistance-Aug 2018	100-2FF-5-G1-9001013	\$	66.86
24037	09/26/2018	Special service-AV Fair Parade	100-5CS-5-G1-9501029	\$	558.28
24037	09/26/2018	Local and Commuter Maint and Servi		\$	1,311,092.25
24037	09/26/2018	Commuter Recovery-August 2018	100-2FF-5-G1-9001013	\$	5,794.68
24037	09/26/2018	Auto Zone Inv#4150 Bus#212	600-1XX-5-J1-9910005	\$	29.02
24037	09/26/2018	BYD Electric buses, Routes 1,98-Bus#		\$	10,890.10
			Vendor V0252 - Transdev, Inc. Total:	\$	1,328,598.52
Vendor: V1267 - United Sta	= = = = = = = = = = = = = = = = = = = =				
23963	09/06/2018	LA13-38529-NB-Mark Perry	100-000-2-B1-4011034	\$	670.61
24009	09/20/2018	LA13-38529-NB-Mark Perry	100-000-2-B1-4011034	\$	670.61
		Vendor V12	267 - United States Bankruptcy Court Total:	\$	1,341.22
Vendor: V0353 - UNUM Lif	e Insurance Co of Amer				
24010	09/20/2018	Long Term Care (EE)	100-000-2-B1-4011024	\$	84.30
		- , ,			

10/15/2018 1:15:10 PM Page 7 of 7

Cash Disbursements Repo	ort CC 2.E		Payment Dates:	09/01/	2018 - 09/30/2018
Payment Number	Payment Date	Description (Item)	Account Number		Amount
24010	09/20/2018	Long Term Care (ER)	100-1ZZ-5-G1-9702618	\$	460.50
		Vendor '	V0353 - UNUM Life Insurance Co of Amer Total:	\$	544.80
Vendor: V1310 - Verizon	Wireless				
24038	09/26/2018	Mobile Broadband,9/19/18-10/1	8/18 100-2FF-5-G1-9401025	\$	116.52
	,,		Vendor V1310 - Verizon Wireless Total:	\$	116.52
Vandan V0740 Vision To	ahaalaaa Caladaaa 110			•	
Vendor: V0740 - Vision Te 23964	09/06/2018	Website Maintenance-Contract (No. 2010 1 TV F C1 0 F 0 1 0 2 1	\$	6,907.50
23904	09/00/2016		V0740 - Vision Technology Solutions, LLC Total:	\$	6,907.50
		vendor	v0/40 - vision rechnology solutions, LLC rotal:	Þ	0,907.50
Vendor: V0969 - Walsma	•				
24039	09/26/2018	Diesel Emissions Fluid	100-2FF-5-G1-9201003	\$	2,370.46
			Vendor V0969 - Walsma Oil Company Total:	\$	2,370.46
Vendor: V0550 - Waste N	lanagement				
23965	09/06/2018	Utilities, Waste- Sept 2018	100-2FF-5-G1-9401023	\$	1,219.94
			Vendor V0550 - Waste Management Total:	\$	1,219.94
Vendor: V0457 - Waxie Er	nternrises Inc				
24040	09/26/2018	kitchen towels	100-2FF-5-G1-9411038	\$	29.53
24040	09/26/2018	mark remover	100-2FF-5-G1-9411038	\$	68.13
24040	09/26/2018	bowl cleaner	100-2FF-5-G1-9411038	Ś	71.83
24040	09/26/2018	medium gloves	100-2FF-5-G1-9411038	Ś	100.24
24040	09/26/2018	xl gloves	100-2FF-5-G1-9411038	\$	108.31
24040	09/26/2018	custodial supply	100-2FF-5-G1-9411038	Ś	108.73
24040	09/26/2018	liquid hand soap	100-2FF-5-G1-9411038	Ś	112.21
24040	09/26/2018	roll towels	100-2FF-5-G1-9411038	\$	243.75
24040	09/26/2018	bathroom tissue	100-2FF-5-G1-9411038	\$	373.18
24040	09/26/2018	40 to 46 gallon bags	100-2FF-5-G1-9411038	\$	411.19
24040	09/26/2018	deodorant mats	100-2FF-5-G1-9411038	\$	413.03
24040	09/26/2018	industrial hand soap	100-2FF-5-G1-9411038	\$	103.72
		·	Vendor V0457 - Waxie Enterprises Inc. Total:	\$	2,143.85
Vendor: V1154 - Weidem	an Group Inc				
23966	09/06/2018	AVTA Contract No. 2016-21 - Adv	10020v100 1EV 5 G1 0501015	ċ	10,000.00
23900	03/00/2018	AV TA CONTIACT NO. 2010-21 - Aus	Vendor V1154 - Weideman Group Inc. Total:	\$	10,000.00
			vendor v1134 - Weideman Group inc. Total.	Ą	10,000.00
Vendor: V0112 - Western					
24041	09/26/2018	Exterminator Service, Aug 2018	100-2FF-5-G1-9401005	\$	108.50
			Vendor V0112 - Western Exterminators Total:	\$	108.50
Vendor: V0124 - Witts					
24042	09/26/2018	Office Supplies	100-3FS-5-G1-9501009	\$	54.73
			Vendor V0124 - Witts Total:	\$	54.73
			Grand Total:	<u>\$</u>	2,414,127.80
			Grand Total.	Y	2,717,127.00



Antelope Valley Transit Authority

Check Report

By Check Number

Date Range: 09/01/2018 - 09/30/2018

Vendor Number	Vendor Name	Payment Date	Payment Type	Discount Amount	Payment Amount	Number
Bank Code: AP- UNION I	BANK-AP-UNION BANK					
V0753	American Heritage Life Ins.	09/06/2018	Regular	0.00	409.28	23937
V0135	Aramark Uniform Services	09/06/2018	Regular	0.00	278.18	23938
V1303	AV Web Designs	09/06/2018	Regular	0.00	700.00	23939
V0762	Boot Barn	09/06/2018	Regular	0.00	170.95	23940
V1139	California Choice	09/06/2018	Regular	0.00	31,491.27	23941
V1136	CDW-G	09/06/2018	Regular	0.00	551.27	23942
V0046	Federal Express	09/06/2018	Regular	0.00	38.54	23943
V0701	Gotcha Media Holdings LLC	09/06/2018	Regular	0.00	945.00	23944
V0125	Grainger	09/06/2018	Regular	0.00	148.36	23945
V0057	Interior Plant Designs	09/06/2018	Regular	0.00	220.00	23946
V0250	L.A. County Waterworks	09/06/2018	Regular	0.00	1,863.95	23947
V0627	LA County Fire Department	09/06/2018	Regular	0.00	2,646.00	23948
V0288	LA County Sheriff Dept	09/06/2018	Regular	0.00	6,584.91	23949
V1107	LPM Consulting Inc.	09/06/2018	Regular	0.00	2,091.50	23950
V1302	Macy Neshati	09/06/2018	Regular	0.00	806.65	23951
V0783	Mobile Relay Associates	09/06/2018	Regular	0.00	2,448.60	23952
V1054	Ollivier Corporation	09/06/2018	Regular	0.00	2,439.66	
V0987	OPSEC Specialized Protection	09/06/2018	Regular	0.00	4,715.00	23954
V1238	Passantino Andersen Communications LLC	09/06/2018	Regular	0.00	3,995.00	
V0078	Pinnacle Petroleum Inc	09/06/2018	Regular	0.00	136,031.09	
V1092	Remix Software, Inc.	09/06/2018	Regular	0.00	64,000.00	
V0403	Southern California Edison	09/06/2018	Regular	0.00	119,304.85	
V0493	Standard Insurance Company	09/06/2018	Regular	0.00	5,086.20	
V1216	Taft Electric Company	09/06/2018	Regular	0.00	93,755.72	
V0103	TCW Systems, Inc.	09/06/2018	Regular	0.00	500.00	
V0405	The Gas Company	09/06/2018	Regular	0.00	340.89	
V1267	United States Bankruptcy Court	09/06/2018	Regular	0.00	670.61	
V0740	Vision Technology Solutions, LLC	09/06/2018	Regular	0.00	6,907.50	
V0550	Waste Management	09/06/2018	Regular	0.00	1,219.94	
V1154	Weideman Group Inc.	09/06/2018	Regular	0.00	10,000.00	
V0944	AGILITY RECOVERY SOLUTIONS INC.	09/12/2018	Regular	0.00	230.00	
V0753	American Heritage Life Ins.	09/12/2018	Regular	0.00	818.56	
V0135	Aramark Uniform Services	09/12/2018	Regular	0.00	233.22	
V0441	At&T Calnet	09/12/2018	Regular	0.00	719.78	
V0244	AT&T Mobility	09/12/2018	Regular	0.00	332.90	
V0013	AV Press	09/12/2018	Regular	0.00	1,061.97	
V0960	Avail Technologies, Inc.	09/12/2018	Regular	0.00	33,645.00	
V0723	Canon Solutions America	09/12/2018	Regular	0.00	261.58	
V0416	Carquest of Lancaster #7305	09/12/2018	Regular	0.00		23975
V1136	CDW-G	09/12/2018	Regular	0.00	11,535.23	
V0812	DeeAnna Cason	09/12/2018	Regular	0.00	161.52	
V0046	Federal Express	09/12/2018	Regular	0.00	174.83	
V1247	Fleet-Net Corporation	09/12/2018	Regular	0.00	1,155.45	
V0879	Fresno Irrigation District	09/12/2018	Regular	0.00	650.00	
V0194	Frontier Communications	09/12/2018	Regular	0.00	461.91	
V0125	Grainger	09/12/2018	Regular	0.00	138.74	
V0474	Insight- Public Sector	09/12/2018	Regular	0.00		23983
V0157	Iron Mountain Records Mgmt Inc	09/12/2018	Regular	0.00	173.40	
V0720	Mail America 2- Palmdale	09/12/2018	Regular	0.00	224.00	
V0544	Motion Industries	09/12/2018	Regular	0.00		23986
V0743	SHI- Software Hardware Integration	09/12/2018	Regular	0.00		23987
V0403	Southern California Edison	09/12/2018	Regular	0.00	55,764.50	
V0904	Time Warner/Spectrum Business	09/12/2018	Regular	0.00	1,617.06	
V0363	American Red Cross	09/20/2018	Regular	0.00	810.00	
. 5555		05, 20, 2010		0.00	010.00	

10/14/2018 2:42:38 AM Page 1 of 4

Check Report Date Range: 09/01/2018 - 09/30/2018

Vandar Numbar	Vandar Nama	Payment Date	Payment Type	Discount Amount	Daymont Amount	Number
Vendor Number V0719	Vendor Name AV Mail n More	Payment Date 09/20/2018	Payment Type Regular	Discount Amount 0.00	Payment Amount 100.00	
V1213	Baas Enterprises	09/20/2018	Regular	0.00	100.00	
V0149	Brinks Incorporated	09/20/2018	Regular	0.00	793.53	
V0472	City of Culver City	09/20/2018	Regular	0.00	500.00	
V0472 V0490	Desert Haven Enterprises	09/20/2018	Regular	0.00	500.00	
V0676	Employment Screening Resources	09/20/2018	Regular	0.00		23996
V0046	Federal Express	09/20/2018	Regular	0.00		23997
V1308	Genuine Ruby Photography Studio	09/20/2018	Regular	0.00	475.00	
V0241	High Desert Medical Group	09/20/2018	Regular	0.00	425.00	
V0474	Insight- Public Sector	09/20/2018	Regular	0.00	33,874.85	
V0474 V0492	Interstate Battery System	09/20/2018	Regular	0.00	1,924.21	
V1302	Macy Neshati	09/20/2018	Regular	0.00	1,241.87	
V0720	Mail America 2- Palmdale	09/20/2018	Regular	0.00	•	24003
V0916	Mail America 3	09/20/2018	Regular	0.00	150.00	
V1200	PETROLEUM EQUIPMENT CONSTRUCTION SERIVC		Regular	0.00	650.00	
V0078	Pinnacle Petroleum Inc	09/20/2018	Regular	0.00	116,421.15	
V1170	Stradling Yocca Carlson & Rauth, A Professional Co		Regular	0.00	5,949.16	
V0505	The Customer Service Experts	09/20/2018	Regular	0.00	100.00	
V1267	United States Bankruptcy Court	09/20/2018	Regular	0.00	670.61	
V0353	UNUM Life Insurance Co of Amer	09/20/2018	Regular	0.00	544.80	
V0753	American Heritage Life Ins.	09/26/2018	Regular	0.00	409.28	
V0135	Aramark Uniform Services	09/26/2018	Regular	0.00	710.33	
V0441	At&T Calnet	09/26/2018	Regular	0.00	707.64	
V0244	AT&T Mobility	09/26/2018	Regular	0.00	395.62	
V0239	BOHN'S Printing	09/26/2018	Regular	0.00	372.30	
V0762	Boot Barn	09/26/2018	Regular	0.00	229.10	
V0416	Carquest of Lancaster #7305	09/26/2018	Regular	0.00		24017
V0646	DSL Extreme	09/26/2018	Regular	0.00	105.66	
V0046	Federal Express	09/26/2018	Regular	0.00	116.30	
V1307	Fluidium Concepts, LLC	09/26/2018	Regular	0.00	1,587.75	
V1277	Frank's Radio Service Inc.	09/26/2018	Regular	0.00	2,596.21	
V0194	Frontier Communications	09/26/2018	Regular	0.00	470.17	24022
V0125	Grainger	09/26/2018	Regular	0.00	230.75	24023
V0474	Insight- Public Sector	09/26/2018	Regular	0.00	2,870.31	24024
V1057	IntelliRide	09/26/2018	Regular	0.00	145,342.66	24025
V0288	LA County Sheriff Dept	09/26/2018	Regular	0.00	6,584.91	24026
V1143	McKeon Group	09/26/2018	Regular	0.00	15,000.00	24027
V0688	Our Weekly Publications	09/26/2018	Regular	0.00	315.00	24028
V0078	Pinnacle Petroleum Inc	09/26/2018	Regular	0.00	95,056.62	24029
V1095	Satmodo	09/26/2018	Regular	0.00	2,219.04	24030
V0743	SHI- Software Hardware Integration	09/26/2018	Regular	0.00	824.63	24031
V0649	Sinclair Printing & Litho., Inc.	09/26/2018	Regular	0.00	14,777.05	24032
V0403	Southern California Edison	09/26/2018	Regular	0.00	8,772.51	24033
V0477	Standard Insurance Company	09/26/2018	Regular	0.00	2,604.28	24034
V0981	TASC	09/26/2018	Regular	0.00	2,496.48	24035
V0103	TCW Systems, Inc.	09/26/2018	Regular	0.00	500.00	24036
V0252	Transdev, Inc.	09/26/2018	Regular	0.00	1,328,598.52	24037
V1310	Verizon Wireless	09/26/2018	Regular	0.00	116.52	24038
V0969	Walsma Oil Company	09/26/2018	Regular	0.00	2,370.46	24039
V0457	Waxie Enterprises Inc.	09/26/2018	Regular	0.00	2,143.85	24040
V0112	Western Exterminators	09/26/2018	Regular	0.00	108.50	24041

10/14/2018 2:42:38 AM Page 2 of 4

Check Report Date Range: 09/01/2018 - 09/30/2018

Vendor NumberVendor NamePayment DatePayment TypeDiscount AmountPayment AmountNumberV0124Witts09/26/2018Regular0.0054.7324042

Bank Code AP- UNION BANK Summary

Payment Type	Payable Count	Payment Count	Discount	Payment
Regular Checks	165	106	0.00	2,414,127.80
Manual Checks	0	0	0.00	0.00
Voided Checks	0	0	0.00	0.00
Bank Drafts	0	0	0.00	0.00
EFT's	0	0	0.00	0.00
	165	106	0.00	2,414,127.80

10/14/2018 2:42:38 AM Page 3 of 4

All Bank Codes Check Summary

Payment Type	Payable Count	Payment Count	Discount	Payment
Regular Checks	165	106	0.00	2,414,127.80
Manual Checks	0	0	0.00	0.00
Voided Checks	0	0	0.00	0.00
Bank Drafts	0	0	0.00	0.00
EFT's	0	0	0.00	0.00
	165	106	0.00	2.414.127.80

Fund Summary

Fund	Name	Period	Amount
100	OPERATING FUND	9/2018	2,414,127.80
			2,414,127.80

10/14/2018 2:42:38 AM Page 4 of 4

ANTELOPE VALLEY TRANSIT AUTHORITY Treasurer's Report and Cash Flow Projection For the month ended 8/31/18

Investment Type	Description	Beginning Balance	Deposits	Disbursements	Interest	Ending Balance		
	Cash and Investments Under the Direction of the Treasurer							
Local Agency Investment Fund	(LAIF) - Capital Reserve	6,917,338				6,917,338		
Interest (earned quarterly)								
Proposition 1B Restricted Fund	*	2,052,692	76,629	18,743	88	2,148,152		
Interest earned for the mont	h							
Union Bank - LCTOP		224,198		-	10	224,208		
Interest earned for the mont	h							
* Deferred revenue, recorde	ed as liability until associated e	expense incurred.						
TOTAL CAPITAL RESERVE A	ND RESTRICTED FUNDS	9,194,228	76,629	18,743	97	9,252,212		
Wells Fargo - Operating Reserv	ves - CDs*					0		
Wells Fargo - Staging		2,695		-	-	2,695		
Molla Faura - Manau Maulust Fu	- 4	2 022 000			4 244	2 020 240		
Wells Fargo - Money Market Fu	na	2,833,999		-	4,311	2,838,310		
TOTAL OPERATING RESERV		2,836,694	-	-	4,311	2,841,005		
General, Payroll & Payable Acc	ounts	9,368,891						
Operating Accounts Analysis								
	FTA		2,598,841					
	Fare Revenue		407,599					
	Vendor Pass sales		176,067					
	Jurisdictional Contributions		359,407					
	Cash Disbursement for The M	lonth		4,401,003				
	Employee Payroll			244,584				
	Employee Deductions		23419	-				
	Bank fees			2,348				
	Prop 1B (net transfers & payr	ments)		58,186				
	Net Operating Funds	9,368,891	3,565,333	4,706,122	-	8,228,102		
	Petty Cash Balance	_	-			-		
TOTAL CASH AND INVESTM	ENTS	21,399,813	3,641,962	4,724,865	4,408	\$ 20,321,318		

 $^{^{}st}$ As of August 2018 all CD's have matured and been moved to the Money Market Fund

I hereby certify that the investment portfolio of AVTA complies with its investment policy and the California Government Code Sections pertaining to the investment of local agency funds, Union Bank and Wells Fargo Bank. Pending any future actions by the AVTA Board or any and unforeseen occurences, AVTA has cash flow adequate to meet its expenditure requirements for the next three months.

Prepared by:	Submitted by:
KJ Alcuran	Judy Vaccaro-Fry
Controller	Director of Finance & Administration

ANTELOPE VALLEY TRANSIT AUTHORITY

Treasurer's Report and Cash Flow Projection

For the month ended 8/31/18

Descriptions	\$ 9	Subtotal	\$ Total
BALANCE FROM THE REPORT			\$ 20,321,318
Less Restricted Funds			
Proposition 1B/LCTOP (Deferred Revenue)			(2,372,359)
Operating Reserve (Wells Fargo)			(2,841,005)
Capital Reserve (LAIF)			(6,917,338)
Reserve for BYD Bus Deliveries			(2,500,000)
Restricted for Operations			(5,400,000)
RESTRICTED CASH			(20,030,702)
UNRESTRICTED CASH			\$ 290,616
Add Accounts receivable: FTA funds MTA Revenue Jurisdiction Contributions Vendor Pass Sales/Transporter/State Other	\$	1,391,921 2,598,284 108,929 3,744,755 0	7,843,889
Less Payables & Payroll:			
Accounts Payable & Accrued Invoices		(1,364,215)	
Payroll & Related, Other		(43,062)	 (1,407,277)
NET INFLOW/(OUT FLOW) OF CASH A/R, A/P			6,436,612
PROJECTED CASH AVAILABLE IN THE NEXT 30 DAYS:			\$ 6,727,228
OPERATING CASH REQUIRED MONTHLY - AVERAGE			\$ 1,800,000
Operating Cash Coverage per Monthly Average:			3.7



BETTY T. YEE

California State Controller

LOCAL AGENCY INVESTMENT FUND REMITTANCE ADVICE

Agency Name

ANTELOPE VALLEY TRANS AUTH

Account Number

As of 10/15/2018, your Local Agency Investment Fund account has been directly credited with the interest earned on your deposits for the quarter ending 09/30/2018.

Earnings Ratio	.00005909460836489
Interest Rate	2.16%
Dollar Day Total	\$ 632,454,642.88
Quarter End Principal Balance	\$ 6,027,338.71
Quarterly Interest Earned	\$ 37,374.66

State/Local Government Checking

Account number

■ September 1, 2018 - September 30, 2018 ■ Page 1 of 4





Questions?

Available by phone 24 hours a day, 7 days a week: Telecommunications Relay Services calls accepted 1-800-CALL-WELLS (1-800-225-5935)

TTY: 1-800-877-4833 En español: 1-877-337-7454 Online: wellsfargo.com/bìz

Write: Wells Fargo Bank, N.A. (114) P.O. Box 6995

Portland, OR 97228-6995

Your Business and Wells Fargo

Since August 2003, the Wells Fargo/Gallup Small Business Index has surveyed small business owners on current and future perceptions of their business financial situation. View the latest results at wellsfargoworks.com.

Account options

A check mark in the box indicates you have these convenient services with your account(s). Go to wellsfargo.com/biz or call the number above if you have questions or if you would like to add new services.

Business Online Banking
Online Statements
Business Bill Pay
Business Spending Report
Overdraft Protection

\square
Ō

Activity summary

Beginning balance on 9/1	\$2,695.31
Deposits/Credits	760.07
Withdrawals/Debits	- 760.00
Ending balance on 9/30	\$2,695.38
Average ledger balance this period	\$2,695.31

ANTELOPE VALLEY TRANSIT AUTHORITY

California account terms and conditions apply For Direct Deposit use

Routing Number (RTN): For Wire Transfers use Routing Number (RTN):

Interest summary

ı

Interest paid this statement	\$0.07
Average collected balance	\$2,681.97
Annual percentage yield earned	0.03%
Interest earned this statement period	\$0.07
Interest paid this year	\$0.38

RECEIVED

OCT 03 2018

AVTA Executive Director



Transaction history

Totals		\$760.07	£760.00	
Ending balance	nce on 9/30			2,695.38
9/28	Interest Payment	0.07		2,695.38
9/12	Check		760.00	2,695.31
	Lancaster CA 4145			
9/12	Edeposit IN Branch/Store 09/12/18 11:44:09 Am 1816 E Avenue J	760,00		
Date	Number Description	Credits	Debits	balance
	Check	Deposits/	Withdrawals/	Ending daily

The Ending Daily Balance does not reflect any pending withdrawals or holds on deposited funds that may have been outstanding on your account when your transactions posted. If you had insufficient available funds when a transaction posted, fees may have been assessed.

Summary of checks written (checks listed are also displayed in the preceding Transaction history)

Number	Date	Amount
	9/12	760.00

Monthly service fee summary

For a complete list of fees and detailed account information, see the Wells Fargo Account Fee and Information Schedule and Account Agreement applicable to your account (EasyPay Card Terms and Conditions for prepaid cards) or talk to a banker. Go to wellsfargo,com/feefaq for a link to these documents, and answers to common monthly service fee questions.

Standard monthly service fee \$10.00

You paid \$0,00

We waived the fee this fee period to allow you to meet the requirements to avoid the monthly service fee.

How to avoid the monthly service fee

Minimum required

This fee period

Have any **ONE** of the following account requirements

• Average ledger balance

\$500.00

\$2,695.00 🗹

The Monthly service fee summary fee period ending date shown above includes a Saturday, Sunday, or holiday which are non-business days. Transactions occurring after the last business day of the month will be included in your next fee period.

Account transaction fees summary

Service charge description	Units use d	Units included	Excess units	Service charge per excess units (\$)	Total service charge (\$)
Cash Deposited (\$)	300	7,500	0	0.0030	0.00
Transactions	3	200	0	0,50	0.00
Total service charges					\$0.00

16648







MIMPORTANT ACCOUNT INFORMATION

Effective November 10, 2018, the sentence "Certain electronic credit transfers, such as those through card networks or funds transfer systems, will be available on the first business day after the day we receive the transfer" in the first paragraph of the "Your ability to withdraw funds" section under the "Funds availability policy" in the Deposit Account Agreement will be replaced with "Certain electronic credit transfers, such as those through card networks or funds transfer systems, will be available on the day we receive the transfer."

A reminder...

You can request to close your account at any time if the account is in good standing (e.g. does not have a negative balance or restrictions such as holds on funds, legal order holds or court blocks on the account). At the time of your request, we will assist you in withdrawing or transferring any remaining funds, bringing your account balance to zero.

- All outstanding items need to be processed and posted to your account before your request to close otherwise they will be returned unpaid.
- Any recurring payments or withdrawais from your account need to be cancelled before your request to close (examples include bill payments, automated debit card payments, and direct deposits) otherwise, they may be returned unpaid.
- We will not be liable for any loss or damage that may result from not honoring items that are presented or received after your account is closed.
- At the time of your request to close:
- For interest-earning accounts, it stops earning interest from the date you request to close your account.
- Overdraft Protection and/or Debit Card Overdraft Service will be removed on the date you request to close your account.
- The Agreement continues to apply.
- If you have requested to close your account and a positive balance remains, we may send you a check for the remaining balance.
- All other aspects of the Agreement remain the same. If there is a conflict between the updated language above and the Agreement, the updated language will control.

Thank you for being a Wells Fargo customer. As a valued Wells Fargo customer, we hope you find this information helpful. If you have questions or concerns, please contact your local banker or call the number listed on your statement.



General statement policies for Wells Fargo Bank

Notice: Wells Fargo Bank, N.A. may furnish information about accounts belonging to Individuals, including sole proprietorships, to consumer reporting agencies. If this applies to you, you have the right to dispute the accuracy of information that we have reported by writing to us at: Overdraft Collections and Recovery, P.O. Box 5058, Portland, OR 97208-5058.

You must describe the specific information that is inaccurate or in dispute and the basis for any dispute with supporting documentation. In the case of information that relates to an identity theft, you will need to provide us with an identity theft report.

Account Balance Calculation Worksheet	Number	Items Outstanding	Amount
 Use the following worksheet to calculate your overall account balance. 	i		
 Go through your register and mark each check, withdrawal, ATM transaction, payment, deposit or other credit listed on your statement. Be sure that your register shows any interest paid into your account and any service charges, automatic payments or ATM transactions withdrawn from your account during this statement period. 			
Use the chart to the right to list any deposits, transfers to your account, outstanding checks, ATM withdrawals, ATM payments or any other withdrawals (including any from previous months) which are listed in your register but not shown on your statement.			
ENTER	1		
A. The ending balance	1		
shown on your statement §	1 1		
ADD	1 1		
B. Any deposits listed in your \$	1 1		1
register or transfers into	1 1		
your account which are not			
shown on your statement. + \$			
TOTAL \$			
CALCULATE THE SUBTOTAL			
(Add Parts A and B)	1 1		
TOTAL \$			
SUBTRACT			i
C. The total outstanding checks and	1		1
withdrawals from the chart above\$			
CALCULATE THE ENDING BALANCE			
(Part A + Part B - Part C) This amount should be the same	1 1		1
as the current balance shown in			
your check register			
	1 1		
	E		
		Total amount \$	







Wells Fargo Bank, N.A. PO BOX 5120 SIOUX FALLS, SD 57117-5120 1-800-645-3751

RECEIVED

SEP 1 7 2018

AVTA Executive Director

BR STMT

ANTELOPE VALLEY TRANSIT AUTHORITY ATTN JUDY VACCARO-FRY 42210 6TH STREET WEST LANCASTER, CA 93534



<u> Ցունքիինը մեր Ունիային Մահեկիի ժումեստի</u>իսում

Enclosed is your Wells Fargo Bank, N.A. account statement. If you have elected Wells Fargo Bank, N.A. (WFB) as the safekeeping agent for your securities, then also enclosed is 1) a separate WFB safekeeping statement and 2) a page summarizing activity and investments in your WFBNA account and its related WFB account.

If you have multiple WFBNA accounts and have requested "house-holding," we have included the statements that pertain to those accounts in this single envelope.

The Securities and Exchange Commission (SEC) permits a broker-dealer to publish its annual and semiannual Statement of Financial Condition on a website in lieu of providing a paper copy. You can find this information for Wells Fargo Securities, LLC ("WFS") as of June 30, 2018 at www.wellsfargo.com/com/securities/financial-reports. If you wish to receive a paper copy of the Statement of Financial Condition, at no cost, please call (800) 326-5897 and we will promptly satisfy your request.

We are also required by the SEC to disclose the following information:

WFS (the Company) is subject to the SEC's Uniform net Capital Rule (Rule 15c3-1) and the Commodities Futures Trading Commission (CFTC) Regulation 1.17 which requires the maintenance of minimum net capital. Under SEC Rule 15c3-1, the Company has elected to use the alternative method, permitted by the rule, which requires that the Company maintain minimum net capital, as defined, equal to the greater of \$1,500,000 or 2 percent of aggregate debit balances arising from customer transactions, as defined. Under CFTC Regulation 1.17, the Company is required to maintain an adjusted net capital equivalent to the greater of \$1,000,000 or \$802,942,000 which was 8% of the total risk margin requirement for all positions carried in customer and non-customer accounts plus additional net capital requirements related to certain reverse repurchase agreements. At June 30, 2018, the Company had a net capital requirement of \$802,942,000, net capital of \$7,956,106,000, which was 60.09% of aggregate debit balances, and \$7,153,164,000 in excess of required net capital.

The audited Statement of Financial Condition of WFS as of December 31, 2017, which was filed with the Securities and Exchange Commission pursuant to Rule 17a-5 of the Securities Exchange Act, is available for inspection at the principal office of the Company and at the regional office of the Securities and Exchange Commission.



Wells Fargo Bank, N.A. 90 SOUTH 7TH STREET 5TH FLOOR MINNEAPOLIS, MN 55402

ROCKY CARLSON 1-877-433-9964

Combined Summary Brokerage Account and Bank Account

Statement Period 08/01/2018 - 08/31/2018

This summary does not reflect the

Repurchase agreements are reflected

value of unpriced securities.

at par value.

ANTELOPE VALLEY TRANSIT AUTHORITY
ATTN JUDY VACCARO-FRY

Account Number

Total Account Value Summary - US Dollar (USD)

		Amount Last Statement Period	Amount This Statement Period	% Portfolio
Cash Money Market Mutual Funds Bonds Stocks	\$	0.00 2,833,999.30 0.00 0.00	\$ 0.00 2,838,309.90 0.00 0.00	0% 100% 0% 0%
Total Account Value	\$	2,833,999.30	\$ 2,838,309.90	100%
Value Change Since Last Statement Period Percent Increase Since Last Statement Period			\$ 4,310.60 0%	
Value Last Year-End Percent Increase Since Last ***Includes amortized Par value			\$ 2,806,666.46 1%	

Total Income Summary USD

N	This Period	Year-To-Date
Interest	\$ 0.00	\$ 10,148.29
Dividends/Capital Gains	0.00	0.00
Money Market Mutual Funds Dividends	4,310.60	23.698.40
Other	0.00	0.00
Income Total	\$ 4,310.60	\$ 33,846.69

Total Interest Charged USD

Description		This Period
Debit Interest For August 2018	5 ,	0.00
Total Interest Charged	\$	0.00

Total Money Market Mutual Funds Summary USD

Description	Amount
Opening Balance	\$ 2,833,999.30
Deposits and Other Additions	0.00
Distributions and Other Subtractions	0.00
Dividends Reinvested	4,310.60
Change in Value	0.00
Closing Balance	\$ 2,838,309.90



Wells Fargo Securities, LLC 90 SOUTH 7TH STREET 5TH FLOOR MINNEAPOLIS, MN 55402

ROCKY CARLSON 1-877-433-9964 Page 1 of 2

Brokerage Account Statement Wells Fargo Securities, LLC

Statement Period 08/01/2018 - 08/31/2018

This summary does not reflect the

Repurchase agreements are reflected

value of unpriced securities.

ANTELOPE VALLEY TRANSIT AUTHORITY
ATTN JUDY VACCARO-FRY

Account Number

Account Value Summary USD

	Amount Last Statement Period		Amount This Statement Period	% Portfolio	Repurchase ag
Cash Money Market Mutual Funds Bonds Stocks Total Account Value	\$ 0.00 0.00 0.00 0.00 0.00	\$ \$	0.00 0.00 0.00 0.00 0.00	0% 0% 0% 0% 0 %	
Value Change Since Last Si Percent Increase Since Las		\$	0.00 N/A		
Value Last Year-End Percent Increase Since Las	 d	\$	0.00 N/A		

Income Summary USD

	This Period	Year-To-Date
Interest	\$ 0.00	\$ 0.00
Dividends/Capital Gains	0.00	0.00
Money Market Mutual Funds Dividends	0.00	0.00
Other	0.00	0.00
Income Total	\$ 0.00	\$ 0.00

Interest Charged USD

Description	This Period
Debit Interest For August 2018	0.00
Total Interest Charged	\$ 0.00

Money Market Mutual Funds Summary USD

Description		Amount
Opening Balance	S	0.00
Deposits and Other Additions	Ē	0.00
Distributions and Other Subtractions		0.00
Dividends Reinvested		0.00
Change in Value		0.00
Closing Balance	\$	0.00



Wells Fargo Bank, N.A. 90 SOUTH 7TH STREET 5TH FLOOR MINNEAPOLIS, MN 55402

ROCKY CARLSON 1-877-433-9964 Page 1 of 3

Bank Account Statement Wells Fargo Bank, N.A.

Statement Period 08/01/2018 - 08/31/2018

This summary does not reflect the

Repurchase agreements are reflecte

value of unpriced securities.

at par value.

ANTELOPE VALLEY TRANSIT AUTHORITY
ATTN JUDY VACCARO-FRY

Account Number

Account Value Summary USD

		Amount Last Statement Period	Amount This	%
Cook	_		 Statement Period	Portfolio
Cash	\$	0.00	\$ 0.00	0%
Money Market Mutual Funds		2,833,999.30	2,838,309.90	100%
Bonds		0.00	0.00	0%
Stocks		0.00	0.00	0%
Total Account Value	\$	2,833,999.30	\$ 2,838,309.90	100%
Value Change Since Last Sta			\$ 4,310.60	
Percent Increase Since Last	Stater	ment Period	0%	
Value Last Year-End			\$ 2,806,666.46	
Percent Increase Since Last	Year-l	End	1%	

Income Summary USD

	This Period		Year-To-Date
Interest	\$ 0.00	\$	10,148.29
Dividends/Capital Gains	0.00	·	0.00
Money Market Mutual Funds Dividends	4,310.60		23,698,40
Other	0.00		0.00
Income Total	\$ 4,310.60	\$	33,846.69

Interest Charged USD

Description	This Period
Debit Interest For August 2018	0.00
Total Interest Charged	\$ 0.00

Money Market Mutual Funds Summary USD

Description		Amount
Opening Balance Deposits and Other Additions Distributions and Other Subtractions Dividends Reinvested Change in Value	S	2,833,999.30 0.00 0.00 4,310.60 0.00
Closing Balance	\$	2,838,309.90

Statement Ending:

Account Numbe

ANTELOPE VALLEY TRANSIT AUTHORITY

Money Market Fund Activity

As of August			Dividend earned this period	7 day simple yield	30 day⁺ simple yield	
USD	,		4,310.60	1.810%	1.790%	
Transaction Date	Activity	Shares	Price	Market Value (\$)	Dividend Amount	Share Balance
	Beginning Balance	1a	1.0000	2,833,999.30		2,833,999.30
08/31/18	Reinvest	4,310.60			4,310.60	2,838,309.90
	Ending Balance		1.0000	2,838,309.90		2,838,309.90





Request Pate: 10/01/2018 Bank Account Statement(s)

Account Number	Account Name	Statement Date
	ANTELOPE VALLEY TRANSIT AUTHORITY MEASURE M	09/28/2018
	ANTELOPE VALLEY TRANSIT AUTHORITY GENERAL OPE	09/28/2018
	ANTELOPE VALLEY TRANSIT AUTHORITY PAYROLL ACC	09/28/2018
	ANTELOPE VALLEY TRANSIT AUTHORITY ACCOUNTS PA	09/28/2018
	ANTELOPE VALLEY TRANSIT AUTHORITY PROPOSITION	09/28/2018
	ANTELOPE VALLEY TRANSIT AUTHORITY LCTOP	09/28/2018



UnionBank of Accounts

UNION BANK GOVERNMENT SERVICES- SOUTH 0274 POST OFFICE BOX 513840 LOS ANGELES CA 90051-3840 Page 1 of 1 ANTELOPE VALLEY TRANSIT AUTHORITY Statement Number: 09/01/18 - 09/28/18

Customer Inquiries 800-798-6466

Thank you for banking with us since 2009

ANTELOPE VALLEY TRANSIT AUTHORITY **MEASURE M** 42210 6TH STREET WEST **LANCASTER CA 93534**

■ Beginning September 15, 2018, tellers in Union Bank branches will be required to collect primary identification (i.e., driver license or passport) from individuals making any cash transactions of \$100 or more at a teller window.

Business MoneyMarket Account Summary			Account Number,			
Days in statement period: Days in statement period: 28						
Balance on 9/ 1 Total Credits Total Debits Balance on 9/28	\$	0.00 0.00 0.00 0.00	Interest Paid this period Paid year-to-date Interest Rates	\$ \$	0.00 0.00	
			9/1/18-9/28/18		0.00%	

CREDITS

DEBITS

Date Ledger Balance		Date	Ledger Balance	
9/1-9/28	\$	0.00	7	



UnionBank of Accounts

UNION BANK GOVERNMENT SERVICES- SOUTH 0274 POST OFFICE BOX 513840 LOS ANGELES CA 90051-3840 ANTELOPE VALLEY TRANSIT AUTHORITY Statement Number 09/01/18 - 09/28/18

Customer Inquiries 800-798-6466

Thank you for banking with us since 2009

ANTELOPE VALLEY TRANSIT AUTHORITY **GENERAL OPERATING 42210 6TH STREET WEST LANCASTER CA 93534**


■ Beginning September 15, 2018, tellers in Union Bank branches will be required to collect primary identification (i.e., driver license or passport) from individuals making any cash transactions of \$100 or more at a teller window.

Analyzed Business Checking Summary

Account Number

Days in statement period: Days in statement period: 28

Balance on 9/ 1	\$	8,361,099.70
Total Credits		1,526,603.71
Deposits (99)	145,	548.76
Electronic credits (62)	1,349,	975.68
Other credits (3)	31,	079.27
Total Debits		-2,402,163.98
Electronic debits (2)	-	795.30
ZBA debits (23)	-2,401,	050.80
Other debits (1)	-:	317.88
Balance on 9/28	\$	7.485.539.43





UNION BANK GOVERNMENT SERVICES- SOUTH 0274 POST OFFICE BOX 513840 LOS ANGELES CA 90051-3840 ANTELOPE VALLEY TRANSIT AUTHORITY Statement Nr 09/01/18 - 09/28/18

Customer Inquiries 800-798-6466

Thank you for banking with us since 2009

ANTELOPE VALLEY TRANSIT AUTHORITY PAYROLL ACCOUNT 42210 6TH STREET WEST LANCASTER CA 93534


■ Beginning September 15, 2018, tellers in Union Bank branches will be required to collect primary identification (i.e., driver license or passport) from individuals making any cash transactions of \$100 or more at a teller window.

Analyzed Business Checking Summary

Accol.

Days in statement period: Days in statement period: 28

Balance on 9/ 1	\$	0.00
Total Credits		225,151.55
ZBA credits (6) 225,151.55	
Total Debits		-225,151.55
Electronic debits (18) -225,151.55	-
Balance on 9/28	\$	0.00





STATEMENT UnionBank OF ACCOUNTS

UNION BANK GOVERNMENT SERVICES- SOUTH 0274 POST OFFICE BOX 513840 CA 90051-3840 LOS ANGELES

ANTELOPE VALLERY TRANSIT AUTHORITY Statement Nur 09/01/18 - 09/28/18

Customer Inquiries 800-798-6466

Thank you for banking with us since 2009

ANTELOPE VALLEY TRANSIT AUTHORITY **ACCOUNTS PAYABLE** 42210 6TH STREET WEST **LANCASTER CA 93534**


Beginning September 15, 2018, tellers in Union Bank branches will be required to collect primary identification (i.e., driver license or passport) from individuals making any cash transactions of \$100 or more at a teller window.

Analyzed Business Checking Summary

Accoun

Days in statement period: Days in statement period: 28

Balance on 9/1 0.00 2,175,899.25 **Total Credits** 2,175,899.25 ZBA credits (17) **Total Debits** -2,175,899.25 Checks paid (82) -2,175,899.25 Balance on 9/28 0.00





UnionBank OF ACCOUNTS

UNION BANK GOVERNMENT SERVICES- SOUTH 0274 POST OFFICE BOX 513840 LOS ANGELES CA 90051-3840 Page 1 of 1 ANTELOPE VALLEY TRANSIT AUTHORITY Statement N 09/01/18 - 09/28/18

Customer Inquiries 800-798-6466

Thank you for banking with us since 2009

ANTELOPE VALLEY TRANSIT AUTHORITY PROPOSITION 1B FUNDS (MONEY MARKET) **42210 6TH STREET WEST LANCASTER CA 93534**

■ Beginning September 15, 2018, tellers in Union Bank branches will be required to collect primary identification (i.e., driver license or passport) from individuals making any cash transactions of \$100 or more at a teller window.

Business MoneyMarket Account Summary

Account Nu

	,						
Days in statement pe	riod: Days in statement period	d: 28					
	Balance on 9/ 1 Total Credits Other credits (Total Debits Balance on 9/28	\$ 1) \$	82.04	2,110,666.20 82.04 0.00 2,110,748.24	Interest Paid this period Paid year-to-date Interest Rates 9/1/18-9/28/18	\$ \$	82.04 806.21 0.05%
,	Balance on 9/ 1 Total Credits Other credits (Total Debits	\$	82.04	82.04 0.00	Paid this period Paid year-to-date	\$ \$	80

CREDITS

Other credits and adjustments

Suitelle			
Date	Description/Location	Reference	Amount
9/28	INTEREST PAYMENT	\$	82.04

DEBITS

Date	Ledger Balance	Date	Ledger Balance
9/1-9/27	\$ 2,110,666.20	9/28	\$ 2,110,748.24



UNION BANK GOVERNMENT SERVICES- SOUTH 0274 POST OFFICE BOX 513840 CA 90051-3840 LOS ANGELES

Page 1 of 1 ANTELOPE VALLEY TRANSIT AUTHORITY Statement Number: 09/01/18 - 09/28/18

Customer Inquiries 800-798-6466

Thank you for banking with us since 2009

ANTELOPE VALLEY TRANSIT AUTHORITY **LCTOP 42210 6TH STREET WEST LANCASTER CA 93534**

■ Beginning September 15, 2018, tellers in Union Bank branches will be required to collect primary identification (i.e., driver license or passport) from individuals making any cash transactions of \$100 or more at a teller window.

Business MoneyMarket Account Summary

Days in statement period: Days in statem	ent period: 28				
Balance on 9/ Total Credits	1 \$		224,207.29 8.68	Interest	
	ther credits (1)	8.68	0.00	Paid this period	\$ 8.68
Total Debits			0.00	Paid year-to-date	\$ 73.57
Balance on 9/2	28 \$		224,215.97	Interest Rates 9/1/18-9/28/18	0.05%

CREDITS

Other credits and adjustments

Suncing			
Date	Description/Location	Reference	Amount
9/28	INTEREST PAYMENT	\$	8.68

DEBITS

Date	Ledger Balance	Date	Ledger Balance
9/1-9/27	\$ 224,207,29	9/28	\$ 224,215.97



UNION BANK GOVERNMENT SERVICES- SOUTH 0274 POST OFFICE BOX 513840 LOS ANGELES CA 90051-3840 Page 1 of 1 ANTELOPE VALLEY TRANSIT AUTHORITY Statement Number 09/01/18 - 09/28/18

Customer Inquiries 800-798-6466

Thank you for banking with us since 2009

ANTELOPE VALLEY TRANSIT AUTHORITY PROPOSITION 1B FUNDS (MONEY MARKET) 42210 6TH STREET WEST LANCASTER CA 93534

Beginning September 15, 2018, tellers in Union Bank branches will be required to collect primary identification (i.e., driver license or passport) from individuals making any cash transactions of \$100 or more at a teller window.

Business MoneyMarket Account Summary

Days in statement period: Days in statement period: 28

Balance on 9/1	2,110,666.20		
Total Credits	82.04	Interest	
Other credits (1)	82.04	Paid this period	\$ 82.04
Total Debits	0.00	Paid year-to-date	\$ 806.21
Balance on 9/28	2,110,748,24	Interest Rates	
•	_,,	9/1/18-9/28/18	0.05%

CREDITS

Other credits and adjustments

Date	Description/Location	Reference	Amount
9/28	INTEREST PAYMENT	\$	82.04

DEBITS

Date	Ledger Balance	Date	Ledger Balance
9/1-9/27	\$ 2,110,666.20	9/28	\$ 2,110,748.24



DATE: October 23, 2018

TO: BOARD OF DIRECTORS

SUBJECT: Fiscal Year 2018/2019 (FY19) First Quarter Los Angeles County

Sheriff's Department (LASD) Report (July 1 - September 30,

2018)

RECOMMENDATION

That the Board of Directors receive and file the FY19 First Quarter LASD Report for the period covering July 1 through September 30, 2018.

FISCAL IMPACT

No fiscal impact at this time.

DISCUSSION

Deputy Maselli and his K-9 partner Capo worked a total of 444 hours during the first quarter of FY19.

At the beginning of each shift, Deputy Maselli contacted bus operators to ascertain if there were any concerns or problems to report, as well as anything that was reported from the previous day. On average, Deputy Maselli made contact with an estimated 25-30 buses/bus operators per day.

Deputy Maselli monitored various locations that had reported problems. These locations included: Sergeant Steven Owen Memorial Park, the Lancaster Senior Center, 6th Street East & Palmdale Boulevard, the Palmdale Transportation Center, the Lancaster Metrolink Station and the Los Angeles County Supervisor Kathryn Barger Summer Beach Buses.

Deputy Maselli and Capo conducted high visibility K-9 terrorism and explosives deterrence sweeps at the AVTA office, AVTA transfer centers, on AVTA buses and at random bus stop locations throughout the Antelope Valley.

In September, Deputy Maselli assisted Lancaster Sheriff Station with a traffic collision involving a Metrolink train at Sierra Hwy and Avenue K. AVTA commuter buses transported Metrolink passengers to Lancaster, Palmdale, and Newhall Stations.

The following is a list of misdemeanors, infractions and arrest warrants included on citations issued from July 1 through September 30. All citations were issued at transit centers or at bus stops in the AVTA service area.

Citations	July 18	Aug 18	Sept 18
Suspended or Unlicensed Driver	-	3	5
Expired Registration	-	3	5
Registration Not in Vehicle	-	-	1
No Proof of Insurance	-	3	5
Drinking in Public (Bus Stops)	-	5	19
Failure to Have Both License Plates on Vehicle	-	3	4
Failure to Obey Posted Signs at Transit Centers	-	1	1
Impounded Vehicle	-	1	-
Outstanding Warrant Arrest	-	-	5
Assault With Deadly Weapon (September 20)	-	-	1
Battery on AVTA Operator (August 30)	-	1	-
Possession of Open Container in Vehicle	-	1	_

During the month of July, in an effort to make AVTA riders feel safer, Deputy Maselli concentrated on riding local AVTA buses and contacting passengers. He rode and/or monitored every local route at least once during the month. No incidents were reported to him or observed by him during these rides. He donated 20 hours to AVTA. No citations were issued.

During the month of August, Deputy Maselli issued ten (10) citations, made nine (9) arrests, and impounded/stored one (1) vehicle. All citations were transit related and issued at transfer centers and bus stop locations. He donated 20 hours to AVTA.

During the month of September Deputy Maselli issued 32 citations, made 27 arrests, and had five (5) warrants. All citations were transit related and issued at transfer centers and bus stop locations. He donated 10 hours to AVTA. He warned and

FY19 First Quarter LA	SD Report	(July 1	- September	30,	2018)
October 23, 2018					
Page 3					

advised approximately 10+ persons regarding prohibited areas, and traffic related incidents	
Prepared by:	Submitted by:
Kelly Miller Community Outreach Specialist	Macy Neshati Executive Director/CEO



DATE: October 23, 2018

TO: BOARD OF DIRECTORS

SUBJECT: 2019 Board of Directors Meetings Calendar

RECOMMENDATION

That the Board of Directors approve the attached 2019 Board of Directors meetings calendar.

FISCAL IMPACT

This item does not have any fiscal impact.

BACKGROUND

The Board of Directors meetings are held on the fourth Tuesday of the month at 10:00 a.m. Due to the holidays in December, the Board members typically do not meet. If a special meeting is required or a meeting is cancelled during the year, the Clerk of the Board will post the necessary meeting notices. Staff recommends the Board approve the attached 2019 meetings calendar.

Prepared by:	Submitted by:
Karen Darr Clerk of the Board	Macy Neshati Executive Director/CEO

Attachment: A – 2019 Board of Directors Meetings Calendar



BOARD OF DIRECTORS 2019 MEETINGS CALENDAR

BOARD OF DIRECTORS
1/22/2019
2/26/2019
3/26/2019
4/23/2019
5/28/2019
6/25/2019
7/23/2019
8/27/2019
9/24/2019
10/22/2019
11/26/2019

Board of Directors meetings are held the fourth Tuesday of the month at 10:00 a.m.



DATE: October 23, 2018

TO: BOARD OF DIRECTORS

SUBJECT: Transit Asset Management (TAM) Plan

RECOMMENDATION

That the Board of Directors receive and file AVTA's new TAM Plan developed in accordance with Section 20019 of the Moving Ahead for Progress in the 21st Century Act (MAP-21; Pub. L. 112-141 (2012), codified at 49 U.S.C. 5326).

FISCAL IMPACT

No fiscal impact is anticipated

BACKGROUND

The FTA has acknowledged that critical to the safety and performance of a public transportation system is the condition of its capital assets—most notably, its equipment, rolling stock, infrastructure, and facilities. When transit assets are not in a state of good repair, the consequences include increased safety risks, decreased system reliability, higher maintenance costs, and lower system performance. Comprehensive quantitative information about the consequences of capital assets not being in a state of good repair is unavailable. However, insufficient funding combined with inadequate transit asset management practices have contributed to an estimated \$85.9 billion transit state of good repair (SGR) backlog—a value derived from FTA's Transit Economic Requirements Model (TERM).

The Federal Transit Administration published a final rule to define the term state of good repair and to establish minimum federal requirements for transit asset management that will apply to all recipients and sub-recipients of chapter 53 funds that own, operate, or manage public transportation capital assets. This final rule requires public transportation providers to develop and implement transit asset management plans. Transit asset management plans must include an asset inventory, condition assessments of inventoried assets, and a prioritized list of investments to improve the state of good repair of their capital assets. This final rule

Transit Asset Management Plan October 23, 2018 Page 2

also establishes state of good repair standards and four state of good repair (SGR) performance measures. Transit providers are required to set performance targets for their capital assets based on the SGR measures and report their targets, as well as information related to the condition of their capital assets, to the National Transit Database.

The AVTA TAM Plan has been developed according to these requirements and completed within the deadline period.

Prepared by:	Submitted by:
Mark Perry	Macy Neshati
Director of Operations and Maintenance	Executive Director/CEO

Attachment: A – Transit Asset Management Plan dated September 2018

Antelope Valley Transit Authority

Transit Asset Management Plan

September 2018

Transit Asset Management Plan (TAMP) Policy

Antelope Valley Transit Authority (AVTA) has developed this TAMP to aide in: (1) Assessment of the current condition of capital assets; (2) determine what condition and performance of its assets should be (if they are not currently in a State of Good Repair); (3) identify the unacceptable risks, including safety risks, in continuing to use an asset that is not in a State of Good Repair; and (4) deciding how to best balance and prioritize reasonably anticipated funds (revenues from all sources) towards improving asset condition and achieving a sufficient level of performance within those means.

Agency Overview

AVTA provides local, commuter and dial-a-ride service to a population of more than 450,000 residents in the cities of Lancaster and Palmdale as well as the unincorporated portions of northern Los Angeles County. Its total service area covers 1,200 square miles and it is bounded by the Kern County line to the north, the San Bernardino County line to the east, the Angeles National Forest to the south, and Interstate 5 to the West. AVTA's inventory of revenue vehicles and capital assets, including the following:

- 45 Fixed route local transit buses;
- 30 Commuter over-the-road buses
- One facility that includes administration/operations/vehicle storage/charging-refueling & maintenance.

Currently AVTA contracts with a private provider for Fixed Route, Commuter and Paratransit services.

Introduction

In accordance with 49 CFR Parts 625 and 630 for Transit Asset Management (TAM), Antelope Valley Transit Authority (AVTA) is the TAM sponsor for the Section 5307 Formula Grant in the Lancaster/Palmdale Urbanized Area, 5307 Urbanized Formula Grants, 5339 Bus and Bus Facilities, or other federal grants received by AVTA. This document presents Antelope Valley Transit Authority's methodology for its January 1, 2018 performance target of capital assets.

AVTA is currently operating as an FTA-defined *Tier II* transit operator in compliance with (49 CFR § 625.45 (b)(1). Tier II transit providers are those transit agencies that do not operate rail fixed-guideway public transportation systems and have either 100 or fewer vehicles in fixed-route revenue service during peak regular service, or have 100 or fewer vehicles in general demand response service during peak regular service hours.

This TAMP provides and outlay of how AVTA will assess, monitor, and report the physical condition of assets utilized in the operation of the public transportation system.

TAMP Elements

As a Tier II public transportation provider, AVTA has developed and implemented a TAMP containing the following elements:

(1) <u>Asset Inventory Portfolio</u>: An inventory of the number and type of capital assets to include: Rolling Stock, Facilities, and Equipment.

- (2) <u>Asset Condition Assessment</u>: A condition assessment of those inventoried assets for which AVTA has direct ownership and capital responsibility.
- (3) <u>Decision Support Tools & Management Approach</u>: A description of the analytical processes and decision-support tools that AVTA uses to estimate capital investment needs over time, and develop its investment prioritization.
- (4) <u>Investment Prioritization</u>: AVTA's project-based prioritization of investments, developed in accordance with §625.33.

Definitions

Accountable Executive: Means a single, identifiable person who has ultimate responsibility for carrying out the safety management system of a public transportation agency; responsibility for carrying out transit asset management practices; and control or direction over the human and capital resources needed to develop and maintain both the agency's public transportation agency safety plan, in accordance with 49 U.S.C. 5329(d), and the agency's transit asset management plan in accordance with 49 U.S.C. 5326.

<u>Asset Category:</u> Means a grouping of asset classes, including a grouping of equipment, a grouping of rolling stock, a grouping of infrastructure, and a grouping of facilities.

<u>Asset Class:</u> Means a subgroup of capital assets within an asset category. For example, buses, trolleys, and cutaway vans are all asset classes within the rolling stock asset category.

Asset Inventory: Means a register of capital assets, and information about those assets.

<u>Capital Asset:</u> Means a unit of rolling stock, a facility, a unit of equipment, or an element of infrastructure used for providing public transportation.

<u>Decision Support Tool:</u> Means an analytic process or methodology: (1) To help prioritize projects to improve and maintain the state of good repair of capital assets within a public transportation system, based on available condition data and objective criteria; or (2) To assess financial needs for asset investments over time.

<u>Direct Recipient:</u> Means an entity that receives Federal financial assistance directly from the Federal Transit Administration.

Equipment: Means an article of nonexpendable, tangible property having a useful life of at least one year.

<u>Exclusive-Use Maintenance Facility:</u> Means a maintenance facility that is not commercial and either owned by a transit provider or used for servicing their vehicles.

Facility: Means a building or structure that is used in providing public transportation.

<u>Full Level of Performance:</u> Means the objective standard established by FTA for determining whether a capital asset is in a state of good repair.

<u>Horizon Period</u>: Means the fixed period of time within which a transit provider will evaluate the performance of its TAM plan. FTA standard horizon period is four years.

<u>Implementation Strategy:</u> Means a transit provider's approach to carrying out TAM practices, including establishing a schedule, accountabilities, tasks, dependencies, and roles and responsibilities.

<u>Infrastructure:</u> Means the underlying framework or structures that support a public transportation system.

<u>Investment Prioritization:</u> Means a transit provider's ranking of capital projects or programs to achieve or maintain a state of good repair. An investment prioritization is based on financial resources from all sources that a transit provider reasonably anticipates will be available over the TAM plan horizon period.

<u>Key Asset Management Activities:</u> Means a list of activities that a transit provider determines are critical to achieving its TAM goals.

<u>Life-Cycle Cost:</u> Means the cost of managing an asset over its whole life.

<u>Participant:</u> Means a tier II provider that participates in a group TAM plan.

<u>Performance Measure:</u> Means an expression based on a quantifiable indicator of performance or condition that is used to establish targets and to assess progress toward meeting the established targets (e.g., a measure for on-time performance is the percent of trains that arrive on time, and a corresponding quantifiable indicator of performance or condition is an arithmetic difference between scheduled and actual arrival time for each train).

<u>Performance Target:</u> Means a quantifiable level of performance or condition, expressed as a value for the measure, to be achieved within a time period required by the Federal Transit Administration (FTA).

<u>Public Transportation System:</u> Means the entirety of a transit provider's operations, including the services provided through contractors.

<u>Public Transportation Agency Safety Plan:</u> Means a transit provider's documented comprehensive agency safety plan that is required by 49 U.S.C. 5329.

<u>Recipient:</u> Means an entity that receives Federal financial assistance under 49 U.S.C. Chapter 53, either directly from FTA or as a subrecipient.

<u>Rolling Stock:</u> Means a revenue vehicle used in providing public transportation, including vehicles used for carrying passengers on fare-free services.

<u>Service Vehicle:</u> Means a unit of equipment that is used primarily either to support maintenance and repair work for a public transportation system or for delivery of materials, equipment, or tools.

<u>State of Good Repair (SGR):</u> Means the condition in which a capital asset is able to operate at a full level of performance.

<u>Subrecipient:</u> Means an entity that receives Federal transit grant funds indirectly through a State or a direct recipient.

<u>TERM Scale:</u> Means the five (5) category rating system used in the Federal Transit Administration's Transit Economic Requirements Model (TERM) to describe the condition of an asset: 5.0—Excellent, 4.0—Good; 3.0—Adequate, 2.0—Marginal, and 1.0—Poor.

<u>Tier I Provider:</u> Means a recipient that owns, operates, or manages either (1) one hundred and one (101) or more vehicles in revenue service during peak regular service across all fixed route modes or in any one non-fixed route mode, or (2) rail transit.

<u>Tier II Provider:</u> Means a recipient that owns, operates, or manages (1) one hundred (100) or fewer vehicles in revenue service during peak regular service across all non-rail fixed route modes or in any one non-fixed route mode, (2) a subrecipient under the 5311 Rural Area Formula Program, (3) or any American Indian tribe.

<u>Transit Asset Management (TAM):</u> Means the strategic and systematic practice of procuring, operating, inspecting, maintaining, rehabilitating, and replacing transit capital assets to manage their performance, risks, and costs over their life cycles, for the purpose of providing safe, cost-effective, and reliable public transportation.

<u>Transit Asset Management (TAM) Plan:</u> Means a plan that includes an inventory of capital assets, a condition assessment of inventoried assets, a decision support tool, and a prioritization of investments.

<u>Transit Asset Management (TAM) Policy:</u> Means a transit provider's documented commitment to achieving and maintaining a state of good repair for all of its capital assets. The TAM policy defines the transit provider's TAM objectives and defines and assigns roles and responsibilities for meeting those objectives.

<u>Transit Asset Management (TAM) Strategy:</u> Means the approach a transit provider takes to carry out its policy for TAM, including its objectives and performance targets.

<u>Transit Asset Management (TAM) System:</u> Means a strategic and systematic process of operating, maintaining, and improving public transportation capital assets effectively, throughout the life cycles of those assets.

<u>Transit Provider (provider):</u> Means a recipient or subrecipient of Federal financial assistance under 49 U.S.C. Chapter 53 that owns, operates, or manages capital assets used in providing public transportation.

<u>Useful life:</u> Means either the expected life cycle of a capital asset or the acceptable period of use in service determined by FTA.

<u>Useful life benchmark (ULB):</u> Means the expected life cycle or the acceptable period of use in service for a capital asset, as determined by a transit provider, or the default benchmark provided by FTA.

State of Good Repair (SGR) Standards Policy

The AVTA SGR policy is as follows:

A capital asset is in a state of good repair (SGR) when each of the following objective standards is met:

- (1) If the asset is in a condition sufficient for the asset to operate at a full level of performance. An individual capital asset may operate at a full level of performance regardless of whether or not other capital assets within a public transportation system are in an SGR;
- (2) The asset is able to perform its manufactured design function;
- (3) The use of the asset in its current condition does not pose an identified unacceptable safety risk and/or deny accessibility; and

5

(4) The assets life-cycle investment needs have been met or recovered, including all scheduled maintenance, and rehabilitation.

The TAMP allows AVTA to predict the impact of its polices and investment justification decisions on the condition of its assets throughout the asset's life cycle, and enhances the ability to maintain a SGR by proactively investing in an asset before the asset's condition deteriorates to an unacceptable level.

AVTA shall establish annual TAM goals, which are separate from annual SGR performance goals, based upon tangible criteria related to asset performance. AVTA has establish the following baseline measures. TAM goals include monitoring the following criteria, the means of measuring, the goal as it compares to actuals.

COUTEDIA	MEASURE	FY 2018			
CRITERIA MEASURE			ACTUAL		
Safety Risks	.7	TBD			
System Reliability On time performance, by mode – (FR)		93%	TBD		
Maintenance Number of vehicles out of service for 30 or more days – (FR)		1	TBD		
Resources					
System Performance Missed trips due to major breakdown, as % of total trips – (FR)		<5	TBD		

It is the belief of AVTA that TAMP implementation and monitoring provides a framework for maintaining a SGR by considering the condition of its assets in relation to the local operating environment. AVTA has developed its SGR policies to account for the prevention, preservation, maintenance, inspection, rehabilitation, disposal, and replacement of capital assets. The goal of these policies is to allow AVTA to determine and predict the cost to improve asset condition(s) at various stages of the asset life cycle, while balancing prioritization of capital, operating and expansion needs. The two foundational criteria of SGR performance measures are *Useful Life Benchmark* (ULB) and *Condition*.

Useful Life Benchmark:

The Useful Life Benchmark (ULB) is defined as the expected lifecycle of a capital asset for a particular transit provider's operating environment, or the acceptable period of use in service for a particular transit provider's operating environment. ULB criteria are user defined, whereas ULB takes into account, a provider's unique operating environment (service frequency, weather, geography). When developing Useful Life Benchmarks (ULB), AVTA recognized and considered the local operating environment of its assets within the service area, historical maintenance records, manufacturer guidelines, and the default asset ULB derived from the FTA. In most cases, if an asset exceeds its ULB, then it is a strong indicator that it may not be in a state of good repair.

For the purposes of this TAMP, all assets (facilities, equipment, and fixed route rolling stock) were assessed by using FTA's Useful Life Age Benchmark (ULB) set in 2017-2018 Asset Inventory Module Reporting Guide, pages 35 and 36. See below.

		Default ULB
Vehicl	е Туре	(in years)
AB	Articulated bus	14
AG	Automated guideway vehicle	31
AO	Automobile	8
BR	Over-the-road bus	14
BU	Bus	14
CC	Cable car	112
CU	Cutaway bus	10
DB	Double decked bus	[4
FB	Ferryboat	42
HR	Heavy rail passenger car	31
IP	Inclined plane vehicle	56
LR	Light rail vehicle	31
MB	Minibus	10
MO	Monorail vehicle	31
MV	Minivan	8
	Other rubber tire vehicles	14
RL	Commuter rail locomotive	39
RP	Commuter rail passenger coach	39
RS	Commuter rail self-propelled passenger car	39
RT	Rubber-tired vintage trolley	14
SB	School bus	14
***************************************	Steel wheel vehicles	25
SR	Streetcar	31
SV	Sport utility vehicle	8
ТВ	Trolleybus	13
TR	Aerial tramway	12
VN	V an	8
VT	Vintage trolley	58

Methodology

AVTA has reviewed the inventory of federally funded vehicles, equipment, and facilities and used age to ascertain a starting point for the 2018 TAM targets.

1. ASSET INVENTORY PORTFOLIO

The following capital asset items that AVTA owns, operates and has a direct capital responsibility, included in the TAMP asset inventory, are comprised of: Rolling Stock, Equipment, and Facilities (see below). At the time of this writing, AVTA does not operate passenger rail service. Therefore, AVTA does not have any associated rail infrastructure in its asset portfolio.

Vehicles

AVTA evaluated its inventory, including sub-recipient inventory of vehicle capital items and divided all vehicle types into three categories, heavy duty bus, medium duty bus (cutaway), and light duty vehicles (auto/minivan/van/SUV). AVTA then used FTA's Useful Life Age Benchmark (ULB) set in 2017-2018 Asset Inventory Module Reporting Guide, pages 35 and 36.

The chart below shows the results of AVTA's findings:

Vehicle Type	Vehicle Count	Useful Life Age Benchmark (ULB)	Percent of Fleet Beyond ULB
Heavy Duty Transit Buses (BU)	45	12	xx%
Commuter Coaches (BR)	30	12	xx%
Total			XX%

Target for Vehicle

AVTA set the TAM performance target to only allow for 25% of the vehicles to pass beyond useful life.

AVTA owned vehicles were also divided into the NTD categories that made up the A-90 form. While AVTA typically uses the categories above in TrAMS to enter application information, the NTD A-90 form uses alternative categories:

Vehicle Type	Percent of Fleet Beyond ULB	
BUSES (BU)	40%	
COMMUTER COACHES (BR)	43%	
SERVICE VEHICLES	43%	
TOWED VEHICLES	00%	
Grand Total	41%	

Equipment

Equipment evaluated per FTA requirements in this TAMP, is all non-revenue service vehicles regardless of value, and any AVTA-owned equipment with a cost of over \$50,000 in acquisition value. Equipment includes non-revenue service vehicles that are primarily used to support maintenance and repair work for a public transportation system, supervisory work, or for the delivery of materials, equipment, or tools. AVTA does not utilize or operate any third-party non-revenue service vehicle equipment assets. All non-revenue service vehicle equipment assets are owned and operated by AVTA.

AVTA evaluated the inventory of its most significant equipment (items with a replacement cost of \$50,000 or more). These items are included in the attached and are all located at the AVTA facility. The guidance used was from the FTA and from various reports that discuss useful life for these types of equipment to determine if these pieces of equipment were beyond their useful life.

Target for Equipment

AVTA currently has one piece of equipment that is beyond its useful life, they are identified on the attached table. The 2018 TAMP will examine the condition of this equipment in greater detail; if the condition of this equipment is deemed beyond its "state of good repair" in the TAMP, then steps will be taken to get replacement equipment programmed in the Transportation Improvement Program (TIP). The phase one facility HVAC is beyond its useful life

Facilities

AVTA evaluated the condition of the facilities in its sponsored TAM plan using the TERM Condition Rating (as shown below). AVTA will use the FTA minimum useful life standard for facilities of 40 years, as stated in FTA Circular 5010.1E, page IV-26.

The results of our findings is in the attached document.

TERM Rating	Condition	Description
Excellent	4,8–5.0	No visible defects, near-new condition.
Good	4.0-4.7	Some slightly defective or deteriorated components.
Adequate	3.0–3.9	Moderately defective or deteriorated components.
Marginal	2.0-2.9	Defective or deteriorated components in need of replacement.
Poor	1.0-1.9	Seriously damaged components in need of immediate repair.

Facility Targets

AVTA's transit facility is in good condition. AVTA, set the TAM performance target based on the TERM rating scale above. The TERM rating of the facility shall not be rated less than 3.0.

2. ASSET CONDITION ASSESSMENT

AVTA assesses the condition of its assets on an annual basis by utilizing the FTA TERM (Transit Economic Requirements Model) condition rating assessment scale (see above). This rating scale assigned a numerical value or rank based on the physical condition(s) presented by each individual asset throughout its life cycle. The rating scale is based on numbers 1 to 5, with five being new and one being poor. Assets with a rating of 2.5 or higher are considered to be in a SGR. All completed asset inspection forms are documented and ratings are record on the AVTA Fixed Asset List.

The inspection process and documentation forms utilized to assess facility and vehicle assets are detailed in the following TAMP companion documents:

- AVTA Maintenance Policy and Procedure Manual
 - Facility/Building/Equipment Inspection Procedures & Inspection Assessment Standards
- AVTA Maintenance Policy and Procedure Manual
 - AVTA Revenue & Non-Revenue Vehicle Inspection Procedures & Inspection Assessment Standards
- AVTA Bus Replacement Schedule

3. DECISION SUPPORT TOOLS & MANAGEMENT APPROACH

Management Approach

The primary management approach utilized to maintain an SGR is risk mitigation. This management philosophy applies risk mitigation strategies (policies and procedures) throughout the assets life cycle, both from a maintenance perspective (breakdowns) and a safety & accessibility perspective (accidents/ADA requirements). **Decision Support Tools**

The following tools are used in making investment decisions:

Process/Tool	Brief Description
Inspection Reports	Individual inspection reports documenting the condition of the asset.
Rolling Stock Report	Inventory report that is used to track all rolling stock inventory, including age, cost and mileage. This assists in decisions by providing the ability to compare details about the various rolling stock vehicles.
Fixed Asset Inventory Report	Inventory report that shows rolling stock and all other equipment. Able to utilize this report to see what is surpassing its useful life, the condition rating and the other investment opportunities AVTA has.

4. INVESTMENT PRIORITIZATION

The Director, Operations & Maintenance uses best judgment and experience to prioritize needs and submits a request of priorities to the Executive Director. Projects are then ranked based on need. Consideration is given to estimation of funding levels from all sources that are reasonably expected.

The ranking of programs and projects will be expressed as: *High Priority, Medium Priority*, or *Low Priority*. Each investment prioritization program or project ranked shall contain a year and/or date in which the AVTA intends to carry out the program or project.

Plan Review

AVTA shall maintain all supporting TAMP records and documents. AVTA shall make TAMP records available to Federal (FTA), Caltrans, Los Angeles County Metropolitan Transportation Authority and Southern California Association of Governments that provide(s) funding to AVTA and to aid in the planning process. The TAMP can be considered a "living document" that shall be reviewed on at least a quarterly basis, updated, and incorporated into AVTA's capital and budget planning, and reporting processes. Beginning in 2018, TAMP data shall serve as a "baseline" measure of asset performance management. As more data is collected, additional monitoring categories and goals may be included to support condition and reliability-based decision-making.

NTD Reporting

TAM Targets will be reported to NTD annually as required, starting in year 2018.

Conclusion

The management team, staff, and employees of Antelope Valley Transit Authority firmly believe that by implementing this *Transit Asset Management Program* (TAMP), that it will allow the transportation system to meet its mission and offer safe, efficient, reliable, and accessible public transportation options to the general public of Antelope Valley area.

In addition, AVTA believes that by implementing this TAMP, the following *State of Good Repair* (SGR) indicators will be either maintained or improved upon:

- Limit safety risks;
- Justify investments;
- Increase system reliability & accessibility;
- Lower maintenance costs; and/or
- Increase system performance.

Contact

Macy Neshati, Executive Director (661) 729-2206 MNeshati@avta.com

Mark Perry, Director, Operations & Maintenance (661) 729-2219 MPerry@avta.com

Adoption and Revision History

Adopted and approved by the Antelope Valley Transit Authority Board – October xx, 2018.

IN REVENUE SERVICE

											Original	Estimated	Miles end	Miles end	Miles end	Miles end	Miles	Miles end					
					Bus		In Service	Ambulatory	w/c		Funding	Replacement	on	on	on	on	end on	on	miles ran	miles ran	miles ran		
Mode	Inventory	Make	Model	Year	Length	VIN#	Date	Capacity	Space	Condition	Source	Date	6/30/18	6/30/17	6/30/16	6/30/15	6/30/14	6/30/13	FY18	FY17	FY16	FY15	FY14
Transit	303	Gillig	40' Transit	1992	40'	15GCD0915N1084565	7/1/1992	43	2	1	X503	FY14	940479	921720	901271	875318	856563	806914	18759	20449	25953		49649
Transit	304	Gillig	40' Transit	1992	40'	15GCD0917N1084566	7/1/1992	43	2	1	X503	FY14	839973	821129	797159		736221	695691	18844	23970	21299		40530
Transit	308	Gillig	40' Transit	1992	40'	15GCD0919N1084570	7/1/1992	43	2	1	X503	FY14	472717	452007	429702	408445		349669	20710	22305	21257		43433
Transit	309	Gillig	40' Transit	1992	40'	15GCD0910N1084571	7/1/1992	43	2	1	X503	FY14	352769	335452	304852	287812		206074	17317	30600	17040		50196
Transit	323	Gillig	40' Transit Low floor	2001	40'	15GGD221X11071683	3/1/2001	38	2	1	X094	FY14	854616	804385	736646		653735	591946	50231	67739	38634	44277	61789
Transit	4337	Gillig	40' Transit Low floor	2004	40'	15GGD201841074363	6/1/2004	39	2	2	Y239	FY17	819584	772620	716816		579665	516258	46964	55804	80058		63407
Transit	4338	Gillig	40' Transit Low floor	2004	40'	15GGD201X41074364	6/1/2004	39	2	2	Y239	FY17	889661	812606	728031	667671		545059	77055	84575	60360		66835
Transit	4339	Gillig	40' Transit Low floor	2004	40'	15GGD201141074365	6/1/2004	39	2	2	Y239	FY17	710083	689826	641968	575822		461514	20257	47858	66146	_	74137
Transit	4340	Gillig	40' Transit Low floor	2004	40'	15GGD201341074366	6/1/2004	39	2	2	Y239	FY17	842696	771898	700691		578609	507116	70798	71207	66455	55627	71493
Transit	4341	Gillig	40' Transit Low floor	2004	40'	15GGD201541074367	6/1/2004	39	2	2	Y239	FY17	790121	709069	657781		539635	476004	81052	51288	61849		63631
Transit	4342	Gillig	40' Transit Low floor	2004	40'	15GGD200741074368	6/1/2004	39	2	2	Y239	FY17	865696	809987	737200	668164		550747	55709	72787	69036	58609	58808
Transit	4343	Gillig	40' Transit Low floor	2004	40'	15GGD201941074369	6/1/2004	39	2	2	Y239	FY17	793661	742576	690958	649437	591061	527552	51085	51618	41521	58376	63509
Transit	4344	Gillig	40' Transit Low floor	2004	40'	15GGD201541074370	6/1/2004	39	2	2	Y239	FY17	783118	715825	646097	584655		457453	67293	69728	61442	64510	62692
Transit	4345	Gillig	40' Transit Low floor	2004	40'	15GGD201741074371	6/1/2004	39	2	2	Y239	FY17	913707	836118	758747	692842		585437	77589	77371	65905		57110
Transit	4346	Gillig	40' Transit Low floor	2004	40'	15GGD201941074372	6/1/2004	39	2	2	Y239	FY17	852383	771092	686809	624039	561746	486563	81291	84283	62770	62293	75183
Transit	4347	Gillig	40' Transit Low floor	2004	40'	15GGD201041074373	6/2/2004	39	2	2	Y239	FY17	777138	731604	650107	617852		513114	45534	81497	32255		58482
Transit	4348	Gillig	40' Transit Low floor	2004	40'	15GGD201241074374	6/2/2004	39	2	2	Y239	FY17	942655	888181	813457	750067	692438	618548	54474	74724	63390	57629	73890
Transit	4349	Gillig	40' Transit Low floor	2004	40'	15GGD201441074375	6/2/2004	39	2	2	Y239	FY17	848857	764352	703669	648572	608200	538749	84505	60683	55097	40372	69451
Transit	4355	Gillig	40' Transit Low floor Hybrid	2012	40'	15GGD3019C1181376	8/29/2012	39	2	4	Y296	FY24	394305	321773	248772	174261	116782	51510	72532	73001	74511	57479	65272
Transit	4356	Gillig	40' Transit Low floor Hybrid	2012	40'	15GGD3012C1181378	9/19/2012	39	2	4	X038	FY24	390714	311988	243443	176542		43952	78726	68545	66901	61079	71511
Transit	4357	Gillig	40' Transit Low floor Hybrid	2012	40'	15GGD3014C1181379	9/20/2012	39	2	4	X038	FY24	363676	281238	210262	150567	96539	28137	82438	70976	59695	54028	
Transit	4358	Gillig	40' Transit Low floor Hybrid	2012	40'	15GGD3010C1181380	9/28/2012	39	2	4	X038	FY24	312836	276654	252788	189334	126866	52745	36182	23866	63454	62468	
Transit	4359	Gillig	40' Transit Low floor Hybrid	2012	40'	15GGD3012C1181381	9/24/2012	39	2	4	X038	FY24	394675	320467	245644	177573	_	48702	74208	74823	68071	62250	66621
Transit	4360	Gillig	40' Transit Low floor Hybrid	2012	40'	15GGD3014C1181382	10/23/2012	39	2	4	X038	FY24	404948	321710	248314	177053		43949	83238	73396	71261	59501	73603
Transit	4361	Gillig	40' Transit Low floor Hybrid	2012	40'	15GGD3016C1181383	10/23/2012	39	2	4	X038	FY24	363249	293820	226753		114012	49327	69429	67067	67017	45724	64685
Transit	4362	Gillig	40' Transit Low floor Hybrid	2012	40'	15GGD3018C1181384	10/23/2012	39	2	4	X038	FY24	398134	319892	249183	181135	118667	47823	78242	70709	68048		
Transit	4363	Gillig	40' Transit Low floor Hybrid	2012	40'	15GGD301XC1181385	10/24/2012	39	2	4	X038	FY24	352966	281789	205731	145112		48756	71177	76058	60619		59569
Transit	4364	Gillig	40' Transit Low floor Hybrid	2012	40'	15GGD3011C1181386	10/24/2012	39	2	4	X038	FY24	375134	300198	226716	159436	105655	45468	74936	73482	67280	53781	60187
Transit	4365	Gillig	40' Transit Low floor Hybrid	2012	40'	15GGD3013C1181387	10/25/2012	39	2	4	X038	FY24	385972	310563	235683	172663		41961	75409	74880	63020		68909
Transit	4366	Gillig	40' Transit Low floor Hybrid	2012	40'	15GGD3015C1181388	10/25/2012	39	2	4	Y596	FY24	355998	295467	231343	165083		47184	60531	64124	66260	62925	54974
Transit	4367	Gillig	40' Transit Low floor Hybrid	2012	40'	15GGD3017C1181389	10/25/2012	39	2	4	Y596	FY24	395246	320641	252105	185714		52666	74605	68536	66391	60657	72391
Transit	4368	Gillig	40' Transit Low floor Hybrid	2012	40'	15GGD3013C1181390	10/25/2012	39	2	4	Y596	FY24	257770	245057	233955	166597	105085	45353	12713	11102	67358	61512	59732 SERVICE
Transit	4369	Gillig	40' Transit Low floor Hybrid	2012	40'	15GGD301OC1181377	10/25/2012	39	2	4	X038	FY24	376142	311045	238592	168880	108981	40305	65097	72453	69712	59899	68676
Transit	40401	BYD	K9M Electric	2014	40'	LC06S24RXE1000037	9/30/2014	32	2	4	VICH	FY26	114619	80805	47396	28565	8025	0	33814	33409	18831	20540	8025
Transit	40402	BYD	K9M Electric	2014	40'	LC06S24R1E1000038	10/28/2014	32	2	4	VICH	FY26	118500	88113	54823	23936	6018	0	30387	33290	30887	17918	6018
Transit	40814	BYD	K9M Electric	2018	40'	4B9KSLA66H2038505	4/3/2018	32	2	5	TIRCP#2	FY30	7724	NA	NA	NA	NA	NA	0	0	0	0	0
Transit	40815	BYD	K9M Electric	2018	40'	4B9KSLA68H2038506	6/11/2018	32	2	5	TIRCP#2	FY30	1310	NA	NA	NA	NA	NA	0	0	0	0	0
Transit	40816	BYD	K9M Electric	2018	40'	4B9KSLA6XH2038507	6/11/2018	32	2	5	TIRCP#2	FY30	1742	NA	NA	NA	NA	NA	0	0	0	0	0
Transit	40817	BYD	K9M Electric	2018	40'	4B9KSLA61H2038508	6/11/2018	32	2	5	TIRCP#2	FY30	NA	NA	NA	NA	NA	NA	0	0	0	0	0
Transit	40818	BYD	K9M Electric	2018	40'	4B9KSLA63H2038509	7/25/2018	32	2	5	TIRCP#2	FY30	NA	NA	NA	NA	NA	NA	0	0	0	0	0
Transit	40819	BYD	K9M Electric	2018	40'	4B9KSLA6XH2038510	7/25/2018	32	2	5	TIRCP#2	FY30	NA	NA	NA	NA	NA	NA	0	0	0	0	0
Transit	40820	BYD	K9M Electric	2018	40'	4B9K\$LA61H2038511	7/25/2018	32	2	5	TIRCP#2	FY30	NA	NA	NA	NA	NA	NA	0	0	0	0	0
Transit	40821	BYD	K9M Electric	2018	40'	4B9KSLA63H2038512	8/21/2018	32	2	5	TIRCP#3	FY31	NA	NA	NA	NA	NA	NA	0	0	0	0	0



IN REVENUE SERVICE

Transit	40822	BYD	K9M Electric	2018	40'	4B9KSLA65H2038513	8/21/2018	32	2	5	TIRCP#4	FY32	NA	NA	NA I	NA	NA	NA	l ol	0	0	0	0	
Transit	4372	Gillia	40' Transit Low floor	2015	40'	15GGD2715F1185610	7/21/2015	39	2	5	FTA-5307	FY27	184801	110029	35344	0	0	0	74772	74685	35344	0	o	
			W																					
					Bus		In Service	Ambulatory	W/chair		Original Funding	Estimated Replacement	Miles end	Miles end	Miles end	Miles end	Miles end	Miles end	miles ran	milee ran	miles ran	miles ran	mile ren	
Mode	Inventory	Make	Model	Year	Length	VIN#	Date	Capacity	Spaces	Condition		Date	6/30/2018	6/30/2017	6/30/2016	6/30/2015	6/30/2014	6/30/2013	FY18	FY17	FY16	FY15	FY14	
Transit	4373	Gillig	40' Transit Low floor	2015	40'	15GGD2717F1185611	7/21/2015	39	2	5	FTA-5307	FY27	266613	154258	78141	· 0	0	0	112355	76117	78141	0	0	
Transit	4374	Gillig	40' Transit Low floor	2015	40'	15GGD2719F1185612	7/212015	39	2	5	FTA-5307	FY27	161429	109709	60903	0	0	0	51720	48806	60903	0	0	
Transit	60701	BYD	ARTICULATED	2017	60'	4B9KCLA55H2038132	9/1/2017	39	2	5		FY29	33814	0	0	0	0	0	33814	0	0	0	0	
Transit	60702	BYD	ARTICULATED	2017	60'	4B9KCLA57H2038133	10/24/2017	39	2	5		FY29	31575	0	0	0	0	0	31575	0	0	0	0	
Transit	60703	BYD	ARTICULATED	2017	60'	4B9KCLA59H2038134	10/1/2017	39	2	5		FY29	24478	0	0	0	0	0	24478	0	0	0	0	
Transit	60704	BYD	ARTICULATED	2017	60'	4B9KCLA50H2038135	10/1/2017	39	2	5		FY29	32171	0	0	0	0	0	32171	0	0	0	0	
Transit	60705	BYD	ARTICULATED	2017	60'	4B9KCLA52H2038136	10/24/2017	39	2	5		FY29	29058	0	0	0	0	0	29058	0	0	0	0	
Transit	60707	BYD	ARTICULATED	2017	60'	4B9KCLA56H2038138	2/14/2018	39	2	5		FY29	5013	0	0	0	0 4	0	5013	0	0	0	0	
Transit	60708	BYD	ARTICULATED	2017	60'	4B9KCLA58H2038139	11/21/2017	39	2	5		FY29	624	0	0	0	0	0	624	0	0	0	0	
Transit	60709	BYD	ARTICULATED	2017	60'	4B9KCLA54H2038140	11/21/2017	39	2	5		FY29	945	0	0	0	0	0	945	0	0	0	0	
r	4736	MCI	D4500	2004	45'	2	6/1/2004	53	2	3	Y296	FY17	539238	493874	454400		381489		45364	39474			33899	
r	4737	MCI	D4500	2004	45'	3	6/1/2004	53	2	3	Y296	FY17	441642	413685	377131		336224	297642	27957	36554	18606		38582	
r	4738	MCI	D4500	2004	45'	4	6/1/2004	53	2	3	Y296	FY17	506550	464077	431533		364225		42473	32544	34572		36035	
r	4739	MCI	D4500	2004	45'	5	6/1/2004	53	2	3	Y296	FY17	518596	486810	449110		381417	343703	31786	37700	34271		37714	
r	4740	MCI	D4500	2004	45'	6	6/1/2004	53	2	3	Y296	FY17	486438	462931	446433		382703	_		16498	35509		35564	
r	4741	MCI	D4500	2004	45'	7	6/1/2004	53	2	3	Y296	FY17	540985	496397	447742	409273			44588	48655	38469			
Г	4742	MCI	D4500	2004	45'	8	6/1/2004	53	2	3	Y296	FY17	407768	370570	340322		276448		37198	30248	35986			
<u>r</u>	4743	MCI	D4500	2004	45'	9	6/1/2004	53	2	3	Y296	FY17	556809	513749	468780	437623		357905	43060	44969	31157		41159	
<u>r</u>	4744	MCI	D4500	2004	45'	0	6/1/2004	53	2	3	Y296 Y296	FY17 FY17	503732 537094	454112 502236	414895 472698		339074 398129	352330 355427	49620 34858	39217	44124		-13256	
<u>-</u>	4745	MCI	D4500 D4500	2004	45' 45'	2	6/1/2004	53	2		Y296	FY17	405692	358936	329066		253825		46756	29538 29870	38052		42702	
-	4746	MCI		2004		3		53	2	3	Y296	FY17	532306	498498	457373	419653			33808	41125	38631	36610	43004	
-	4747 4748	MCI MCI	D4500 D4500	2004	45' 45'	4	6/1/2004	53	2	3	Y296	FY17	536953	499675	457373	423107		361545	37278	40502	37720 36066		40211 30105	
	4749	MCI	D4500	2004	45'	0	12/6/2008	53	2	3	X054	FY20	424045	362516	309991		218092	178905	61529	52525	59385	_	39187	
	4749	MCI	D4500	2008	45'	1	12/6/2008	53	2	3	X054	FY20	364961	310238	259378		182659			50860	33191		31710	
-	4750	MCI	D4500	2008	45'	2	12/6/2008	53	2	3	X054	FY20	374675	333746	291627		209741	173983	40929	42119	39387			
<u></u>	4752	MCI	D4500	2008	45'	3	12/6/2008	53	2	3	X054	FY20	343671	305586	266021		202081	164016	38085	39565	35227		38065	
,	4753	MCI	D4500	2008	45'	4	12/6/2008	53	2	3	X054	FY20	364192	320496	281895		211678	167928	43696	38601	32972		43750	
r	4754	MCI	D4500	2008	45'	5	12/6/2008	53	2	3	X054	FY20	380905	336528	295011	261478		179399		41517	33533		47615	
r	4755	MCI	D4500	2012	45'	1	12,0,2000	53	2	4	Y799	FY24	211595	176432	141132	102560		21598		35300	38572		46277	
r	4756	MCI	D4500	2012	45'	2		53	2	4	Y799	FY24	233009	176803	132811	91550		15493	56206	43992	41261		43117	
r	4757	MCI	D4500	2012	45'	3		53	2	4	Y799	FY24	226968	183914	145114	106370		28140	43054	38800	38744		39505	
r	4758	MCI	D4500	2012	45'	4		53	2	4	Y875	FY24	242424	181985	139848	100707				42137	39141		42273	
r	4759	MCI	D4500	2012	45'	5		53	2	4	Y875	FY24	181106	174820	132759	94225		26802	6286	42061	38534		39939	
r	4760	MCI	D4500	2012	45'	6		53	2	4	Y875	FY24	237573	192007	156782			25889	45566	35225	43914		45045	
r	4761	MCI	D4500	2015	45'	5		53	2	4	Y968	FY27	113927	70646	28698	3637	0	0	43281	41948	25061	3637	0	
r	4762	MCI	D4500	2015	45'	6		53	2	4	Y968	FY27	140485	98577	56004	16026	0	0	41908	42573	39978		0	
r	4763	MCI	D4500	2015	45'	7		53	2	4	Y968	FY27	129297	87724	45581	7426		0	41573	42143	38155		0	
r	4764	MCI	D4500	2015	45'	6		53	2	4	JARC	FY27	139641	80111	37738	0	0	0	59530	42373	37738	0	0	
r	4765	MCI	D4500	2015	45'	7		53	2	4	JARC	FY27	143924	93694	44470	0	0	0	50230	49224	44470	0	0	

Towed Vehicles

Inventory			· ·				
#	Make	Model	Replacement year	Useful Life	Condition	Year	VIN#
122	FARBER	28TRCC	2028	15	5	2013	5NHUAMD27DN072840
121	AIR-TOW	T14-10	2028	15	5	2013	512DF19T5DC103014
125	WELLS CARGO	ENCLOSED	2031	15	5	2016	575200E19GU312766
124	POWERLINE	POWER WASH	2021	5	5	2016	1Z9M1T119GM478049
123	POWERLINE	POWER WASH	2021	5	5	2016	1Z9M1T116GM478168

Registered not in service

											Original	Estimated		Miles end	miles	n	niles mil	les mile				
				l	Bus		In Service	Ambulatory	Wheelchair		Funding	Replacement	Miles end on		on	on				miles ran	an ran	
Mode	Inventory	Make	Model	Year	Length	VIN#	Date	Capacity	Spaces	Condition	Source	Date	6/30/2018	6/30/2017	6/30/2016	6/30/2015	6/30/2014	6/30/2013	FY18	FY17 F	Y16 FY	′15 FY14
Transit	40823	BYD	K9M Electric	2018	40'	4B9KSLA67H2038514	8/21/2018	32	2	Good	TIRCP#5	FY33	NA	NA	NA	NA	NA	NA	0	0	0	0 0
Transit	40824	BYD	K9M Electric	2018	40'	4B9KSLA66H2038023	8/21/2018	32	2	Good	TIRCP#6	FY34	NA	NA	NA	NA	NA	NA	0	0	0	0 0
Transit	40827	BYD	K9M Electric	2018	40'	4B9KSLA61H2038026	8/21/2018	32	2	Good	TIRCP#7	FY35	NA	NA	NA	NA	NA	NA	0	0	0	0 0
Transit	40829	BYD	K9M Electric	2018	40'	4B9KSLA65H2038028	8/21/2018	32	2	Good	TIRCP#8	FY36	NA	NA	NA	NA	NA	NA	0	0	0	0 0
Transit	60709	BYD	60' ELECTRIC ARTICULATED	2017	60'	4B9KCLA54H2038140	11/21/2017	39	2	Good		FY29	945	0	0	0	0	0	945	0	0	0 0
Transit	60710	BYD	60' ELECTRIC ARTICULATED	2017	60'	4B9KCLA56H2038141	2/14/2018	39	2	Good		FY29	500	0	0	0	0	0	500	0	0	0 0
Transit	60711	BYD	60' ELECTRIC ARTICULATED	2017	60'	4B9KCLA58H2038142	2/14/2018	39	2	Good		FY29	500	0	0	0	0	0	500	0	0	0 0
			-								↓								-		-	-
											i											\neg
											ļ		-	-					-	-	-	_
					 					-				_					1		\dashv	\rightarrow
															<u> </u>							

Delivered not registered

Inventory			10				Disposal	Selling
#	Make	Model	Year	VIN#	Grant #	MILES	Action	Price
		60 FT		54H2038				
60706	BYD	ARTIC	2017	137	????	????	IS HERE	NA
40825	BYD	K9M	2017					
40828	BYD	K9M	2017					
40830	BYD	K9M	2017					
40831	BYD	K9M	2017					
		-						

8 3						
75		× ee ,				
	2 3					
	S.					
			- 1			
						₩.
						0.00
						×

	T							Estimated			
						Wheelchair		Replacement	Miles on	Miles on	miles on
Mode	Inventory	Make	Model	Year	VIN#	Capable	Condition	Date	6/30/2015	6/30/2017	6/30/2018
Support	119	TOYOTA	CAMRY	2007	4T1BB46K57U010816	N	3	2017	95037	100582	103314
Support	120	TOYOTA	CAMRY	2010	4T1BB3EK3AU116040	N	3	2022	60358	71669	73995
Support	206	FORD	FUSION	2010	3FADP0L31AR231483	N	2	2015		129414	141966
Support	208	FORD	FUSION	2010	3FADP0L3XAR231482	N	2	2015		130144	
Support	212	FORD	F550	2010	1FDAF5GY4AEA83007	N	3	2022	19208	26232	46294
Support	213	FORD	E-150	2011	1FMNE1BW5BDB03243	N	3	2016	1		189260
Support	215	FORD	E-150	2011	1FMNE1BW9BDB03245	N	3	2016			
Support	216	FORD	F350	2011	1FDRF3G69BEC77992	N	3	2017		75727	90690
Support	217	FORD	FUSION	2012	3FADP0L31CR450303	N	3	2016			140838
Support	218	FORD	F350U	2013	1FDRF3G6XDEA18429	N	4	2018			
Support	219	GMC	SIERRA25	2013	1GTN1TE01DZ354754	N	4	2018			
Support	220	GMC	2500VAN	2013	1GTW7FCA2D1176657	N	4	2018			
Support	221	GMC	3500U	2015	1GD311CG4FZ538631	N	4	2020		18776	
Support	222	BUICK	LACROSSE	2016	1G4GB5G38GF129094	N	4	2021		19902	
Support	223	BUICK	LACROSSE	2016	1G4GA5G35GF124051	N	4	2021		42155	56901
Support	224	BUICK	LACROSSE	2016	1G4GA5G34GF124736	N	4	2021		53534	
Support	225	BUICK	LACROSSE	2016	1G4GA5G38GF125890	N	4	2021		48034	67714
Support	226	BUICK	LACROSSE	2016	1G4GA5G32GF127957	N	4	2021		47902	
Support	227	BUICK	LACROSSE	2016	1G4GA5G30GF129030	N	4	2021		49928	67632
Support	228	BUICK	LACROSSE	2016	1G4GA5G39GF129916	N	4	2021		45299	64853
Support	229	BUICK	LACROSSE	2016	1G4GA5G32GF133709	N	4	2021		35270	
Support	230	MV	MV-1	2016	57WMDA64EM102062	N	4	2021		17994	27536
Support	231	MV	MV-1	2016	57WMDA64EM102063	N	4	2021		5922	8560
Support	232	MV	MV-1	2016	57WMDA64EM102065	N	4	2021		16832	24509
Support	233	BUICK	LACROSSE	2016	1G4GB5G30GF205505	N	4	2021		13346	23609
Support	234	GMC	SAVANA	2018	1GJW7FFP2J1232276	N	4	2023			4689
Support	235	GMC	SAVANA	2018	1GJW7FFP0J1233717	N	4	2023	3		4971
Support	236	GMC	SAVANA	2018	1GJW7FFP5J1231932	N	4	2023	3		4292
									1	1	
			L	L						I	

AVTA DISPOSAL 2009-2010

Inventory #	Make	Model	Year	VIN#	Grant #	MILES	Disposal Action	Selling Price	Sale Date
- "	Wake	WIOGCI	1 Cai	VIII	Grant #	WIILES	71011011	Coming 1 1100	Odic Date
305	Gillig	40' Transit	1992	15GCD0919N1084567	CA-90-X503	482395	AUCTION	TBD	TBD
3332	NABI	40' Transit	2003	1N940C0323A140613	CY-90-Y220	552432	AUCTION	TBD	TBD
3333	NABI	40' Transit	2003	1N940C0343A140614	CY-90-Y220	533747	AUCTION	TBD	TBD
3334	NABI	40' Transit	2003	1N940C0363A140615	CY-90-Y220	490731	AUCTION	TBD	TBD
3335	NABI	40' Transit	2003	1N940C0383A140616	CY-90-Y220	525908	AUCTION	TBD	TBD
3336	NABI	40' Transit	2003	1N940C03X3A140617	CY-90-Y220	567969	AUCTION	TBD	TBD
4358	GILLIG	40' HYBRID	2012	15GGD3010C1181380	CA-96-X038	312836	REPAIR/FTA ASUMPTION	1	TBD
4368	GILLIG	40' HYBRID	2013	15GGD3013C1181390	CA-96-X038	257770	REPAIR/FTA ASUMPTION	TBD	TBD
205	FORD	FUSION	2010	3FADP0L3XAR231482	????	127950	AUCTION	TBD	TBD
209	FORD	FUSION	2010	3FADP0L39AR242537	????	176191	AUCTION	TBD	TBD
118	HONDA	ACCORD	2005	JHMCN36475C008837	????	119415	AUCTION	TBD	TBD
3331	NABI	40' Transit	2003	1N940C0303A140612	CY-90-Y220	643476	AUCTION	TBD	TBD
214	FORD	E-150	2011	1FMNE1BW7BDB03244	?????	173237	INSURANCE	TBD	TBD
		_							

Facility

Facility / Equipment \$50,000 +	Year Procured	Useful Life Benchmark in years	Replacement Year	Condition	Estimate Replacement Cost
AVTA office building Phase 1	2004	40	2044	4	\$ 25,000,000.00
AVTA office building Phase 2	2012	40	2044	4	\$ 15,000,000.00
AVTA Depot Charging System	2017	40	2057	5	\$ 5,000,000.00
AVTA Maintenance shop	2004	40	2044	4	\$ 10,000,000.00
Roof All Buildings	2012	20	2032	4	\$ 500,000.00
Plumbing	2004	40	2044	4	\$ 1,000,000.00
Electrical	2004	40	2044	4	\$ 1,000,000.00
HVAC	2004	10	2014	2	\$ 150,000.00
Facility Carpet	2017	10	2027	5	\$ 125,000.00
Fire supression	2004	40	2054	4	\$ 150,000.00
Solar Phase 1	2004	10	2014	4	\$ 50,000.00
Solar Phase 2	2009	10	2019	3	\$ 1,000,000.00
Solar Phase 3	2012	10	2022	4	\$ 1,000,000.00
Inground Lift Bay 10	2004	15	2019	3	\$ 70,000.00
Inground Lift Bay 11	2004	15	2019	3	\$ 70,000.00
Inground Lift Bay 12	2004	15	2019	3	\$ 70,000.00
Portable Lift set 1	2004	15	2019	3	\$ 70,000.00
Portable Lift set 2	2004	15	2019	3	\$ 80,000.00
Portable Lift set 3	2004	15	2019	3	\$ 80,000.00
Portable Lift set 4	2012	15	2027	4	\$ 70,000.00
Portable Lift set 5	2012	15	2027	4	\$ 70,000.00
Parallel Lift in Steam Bay	2004	15	2019	3	\$ 80,000.00
Bus Wash	2004	15	2019	2	\$ 600,000.00
Bus Parking Concrete	2004	25	2029	3 -	\$ 1,000,000.00
Office Desks	2004	20	2024	3	\$ 150,000.00
Canon high speed printer	2016	10	2026	5	\$ 75,000.00
Fuel Island	2004	25	2029	4	\$ 1,000,000.00
Cummins / Onan Depot back up Generator	2017	40	2057	5	\$ 680,000.00
Generac Facilities Generator	2004	40	2044	4	\$ 195,000.00



Facility

Notes
recoated in 2012 to prolong life
HVAC Controls obsolete, programing upgrade in FY 19
inverter replaced in 2016
Rotory Lift with electric buses we will replace with portable wheel lifts
Rotory Lift with electric buses we will replace with portable wheel lifts
Rotory Lift with electric buses we will replace with portable wheel lifts
Sefac Lift
Rotory Lift
Rotory Lift
Rotory Lift
Rotory Lift
this is in the steam bay, high maint.
slight signs of cracking in high traffic areas
switching to electric buses will prolong useful life
transfer switch built into depot charging system
includes Transfer switch





DATE: October 23, 2018

TO: BOARD OF DIRECTORS

SUBJECT: Task Order No. 6 to Duke Engineering and Associates, Inc.,

Under Master Contract #2017-41, for Final Design and Bid Specifications for eBus Charging Stations at City of Lancaster

Parking / Metrolink Station

RECOMMENDATION

That the Board of Directors authorize the Executive Director/CEO to execute Task Order 6 for an amount of \$169,660, to Duke Engineering and Associates, Inc., Lancaster, CA, under Master Contract #2017-41, for final design and bid specifications for eBus charging stations at the City of Lancaster parking lot adjacent to the Metrolink Station on Sierra Hwy between Lancaster Blvd. and Ave I.

FISCAL IMPACT

Sufficient funds for this project have been included in the FY18 Business Plan to pay for these required services.

BACKGROUND

The Board approved three other WAVE (Wireless Advanced Vehicle Electrification, Inc.) infrastructure construction projects at the regular meeting held on February 2014. May 2016, AVTA released an RFP and awarded a subsequent contract to WAVE. Under this agreement, they are to deliver up to fifteen additional charging stations. Since that time, Duke Engineering was issued a 'notice to proceed' with Task Order Nos. 1 and 2. Task Order No. 1 implements three high power WAVE en-route charging stations at Sgt. Steve Owen Memorial Park. Task Order No. 2 implements three high power WAVE en-route charging stations at Palmdale Transit Center.

Task Order 6 is to finalize engineering and create plans, specifications and bid documents for construction of 4 WAVE en-route charging stations at the City of

Task Order 6 to Duke Engineering and Associates, Inc., Under Master Contract #2017-41, for Final Design and Bid Specifications for eBus Charging Stations at the Metrolink Station
October 23, 2018
Page 2

Lancaster Parking lot adjacent to the Metrolink Station on Sierra Hwy between Lancaster Blvd. and Ave I.

Staff evaluated Duke Engineering's proposal and pricing, which were found to be concise, fair and reasonable.

Prepared by:	Submitted by:
Mark Perry	Macy Neshati
Director of Operations and Maintenance	Executive Director/CEO

Attachment: A – Duke Engineering's Proposal



6/13/2018 18-05-006

NB 1 - ATTACHMENT A

Mark Perry
Antelope Valley Transit Authority
42210 6th Street West
Lancaster CA 93534
661-945-9445

Duke Engineering ("Consultant") is pleased to submit this proposal ("agreement") to AVTA ("Client") to provide Professional Engineering services for the New Bus Charging Stations at APN: 3138-001-910, -906, -909.

PROJECT UNDERSTANDING:

Project will consist of a transit center development at the northerly end of the parking lot at the north east corner of Sierra Hwy and Lancaster Blvd. The project is to consist of a parking lot access route for the purposes of a bus stop facility, through which a series of inductive charging stations will be incorporated. Said project is to consist of repaving within the new transit center, driveway access approach reconstruction and pertinent utility expansion to support the new inductive charging stations.

Underground utility expansion will be planned for a total of 4 inductive charging pads, with 3 being installed within this phase. Site work will consist of concrete repaving throughout the transit center, curb/gutter and sidewalks for pedestrian access routes and storm water management.

Site reconstruction is anticipated for the existing driveway, and shall be proposed as a reconstructed concrete driveway accessing Sierra Hwy. Project scope will include agency coordination, construction documents, bid specifications and bid support as well as on-site support during construction for engineering oversight, survey, staking and testing as required.

SCOPE OF SERVICES A:

Task 1: Design Topographical Survey

Consultant will perform a ground based topographical survey utilizing Total Robotics and GPS survey systems. Consultant will locate all features within the project area.

Task 2: Site Plan

Consultant shall prepare a site plan per the City of Lancaster's requirements. Site Plan shall show the layout of the buildings, parking, fire department access route, building setbacks, Trash Enclosure and Pertinent drainage and utility information.



Task 3: DRC Application Documents

Consultant shall prepare DRC Submittal package per the City of Lancaster's requirements.

SCOPE OF SERVICES B:

Task 1: Grading Plan

Consultant will prepare a grading plan for construction purposes. Plan to be prepared at a scale of 1"=40'. Said plan will show existing and proposed contours, proposed pad elevations, proposed curb and pavement grades, swale elevations and grades, slopes to existing ground at property line, parking lot grades and elevations and ADA path of travel. Any retaining wall design up to 4 feet in height is included. Pavement sections and details will be included. Any earthwork quantities will be calculated using recommendations from the Geotechnical report.

Task 2: Horizontal Control Plan

Consultant will prepare a Horizontal control plan to dimensionally locate any buildings, curbs, walks, islands, trash enclosures, parking lot design and any pertinent site details that require a dimensional location for construction.

Task 3: Composite Utility Plans

Consultant will prepare a composite utility plan to locate the proposed underground infrastructure, including proposed conduit runs from the proposed pad locations to the proposed charging pad locations.

Task 4: Project Coordination and Meetings

Consultant will attend meetings during the entitlement phase. This includes meetings and coordination with the City, County Waterworks, Client, and other consultants as deemed necessary.

Task 5: Edison Plan Coordination

Consultant shall prepare the Southern California Edison (SCE) plan check and design application and provide coordination for the electrical infrastructure design. It is assumed that SCE will provide the design for their electrical equipment including transformers, vaults and ancillary equipment from their point of connection to the main switch gear. Consultant shall prepare electrical engineering plans and single line diagrams from this main service equipment into the project site and service the project equipment.



Task 6: Electrical Plans

Consultant will prepare a set of electrical drawings and single line diagram to provide the required wire sizes, circuit breakers, and cabinet requirements. Electrical drawings will be used to coordinate with the utility provider and any required city permitting processes.

Task 7: Bid Specs & Engineering Estimates

Consultant will review and revise the Bid Specifications for the project site and assist with the proposal development with AVTA. Consultant shall also provide an engineering estimate to be used for budgetary purposes during the bidding phase of the project.

Task 8: Bid Assistance

Consultant will provide assistance during the bidding process to answer RFI's, verify proposed scopes of work, plan clarifications and any other information requests from the contractor, sub-contractors or AVTA.

Task 9: Traffic Signal Plans and Stripping Plans:

Duke Engineering will provide Traffic Signal Plans required due to the proposed intersection improvements at the intersection of Sierra Highway and Jackman Street. The noted intersection is being revised to a four-way intersection. The Traffic Signal design and plans will include the following tasks and plans:

- Field Review: Field work to define the existing conditions. Field review includes
 documenting features such as lane configurations, pavement delineation, existing
 signal equipment, above-ground utilities, curb/gutter, and sidewalk. Field
 observations will also include field measurements and intersection photos.
- Traffic Signal Plan: Traffic Signal plan based on the field review data and street improvement plans. The Traffic Signal Plan will conform to California Manual on Uniform Traffic Control Devices (California MUTCD), 2010 edition and the City of Lancaster requirements. (assumes 1 sheet at 20-scale).
- Prepare signing and striping plans for the Sierra Highway and Jackman intersection. (assumes 1 sheet at 40-scale).

SCOPE OF SERVICES C:

Task 1: Construction Staking

- 1. Horizontal Control and Vertical Control establishment and/or verification.
 - 1.1. Establish and maintain on-site control for construction purposes.
- 2. Underground Utilities
 - 2.1. Layout underground utilities for trenching and back filling operations.
 - 2.2. Locate underground locations for charging pad connections, and pedestal sweeps.
- 3. Fine Grading and Site Work
 - 3.1. Layout inductive charger concrete pad locations and housekeeping pad locations for concrete site work.

TOTAL \$169,660



Task 2: Geotechnical Testing

Consultant shall provide compaction testing of prepared sub-grade and laboratory testing to verify relative compaction percent. Final results shall be presented in a compaction report. Consultant shall provide deputy inspection of reinforcing steel and monitoring of 4000psi concrete. Concrete test specimens shall be cast and tested in the laboratory.

SCHEDULE OF VALUES

<u>Tasks</u>		Lump Sum Fee
Task 2: S	A Design Topo. Survey (15 Hrs Lic. Surveyor, 15 Hrs- 2 man crew.) Site Plan (20 Hrs Designer, 20 Hours Principle Engineer) DRC Application Documents (35 Hours Assoc. Planner) SCOPE A SUBTOTAL	\$6,300 \$4,900 <u>\$3,500</u> \$14,700
Task 2: H Task 3: C Task 4: H Task 5: E Task 6: E Task 7: E Task 8: E	Grading Plan (50 Hrs Principle Engineer, 90 Hrs Designer) Horizontal Control Plan (10 Hrs Principle Engineer, 28 Hrs Designer) Composite Utility Plans (15 Hrs Principle Engineer, 45 Hrs Designer) Project Coordination & Meetings (60 Hrs Principle Engineer) Edison Plan Coordination (40 Hrs Principle Engineer) Electrical Plans (120 Hrs Staff Engineer) Bid Specs and Engineering Estimates (40 Hrs Principle Engineer) Bid Assistance (40 Hrs Principle Engineer) Fraffic Signal Plans (200 Hrs Principle Engineer, 180 Hrs Designer) SCOPE B SUBTOTAL	\$16,050 \$4,100 \$6,500 \$9,000 \$6,000 \$11,400 \$6,000 \$6,000 \$47,100 \$112,150
Task 1: (Construction Staking Prevailing wages (100 Hrs Licensed Surveyor, 40 Hrs 2-Person Crew) Geotechnical Testing Field Testing and Inspection (80 Hrs Soil Technician, 30 hrs Deputy Inspector) Laboratory Test – Concrete, Asphalt and Soil (40 Hrs Soil Tech) Office Reporting (12 hrs Clerical)	\$26,400 \$16,410
	SCOPE C SUBTOTAL	\$42,810



Additional Services

Any services not specifically provided for in the above scope will be billed as additional services and performed at our then current hourly rates. Additional services we can provide include, but are not limited to, the following: Additional meetings with the Client and/or agency personnel as requested by the client or required to address unforeseen issues.

Municipal Review Fees and Permit Costs

Municipal review fees for the Entitlement phase for the Site Plan Review are estimated from the City's fee listing. Review fees for the grading and other improvement plans are based on grading yardages and estimated improvement costs, therefore, following fee estimates should be considered preliminary and are subject to change based on the results of the City's fee and bond estimate.



DATE: October 23, 2018

TO: BOARD OF DIRECTORS

SUBJECT: Transit Advisory Committee (TAC) Meeting Enhancement

RECOMMENDATION

That the Board of Directors approve staff's request to provide the Executive Director/CEO with the authority to set the TAC's meeting frequency, agenda, and scheduled dates.

FISCAL IMPACT

We anticipate greater staff productivity.

BACKGROUND

The authority to set the meeting frequency of the TAC is established by the Amended and Restated JPA - Bylaws on page 3 Section 5.0 Transit Advisory Committee which states in the third sentence:

"There is hereby established a Transit Advisory Committee ("TAC") for the purpose of providing advisory input to the Executive Director/CEO and the Board on public transportation issues. The Board shall determine the TAC's meeting frequency."

By delegating the Board's authority to set meeting frequency to the Executive Director/CEO, meetings can be scheduled for dates, times, and frequencies that coincide with the need to exchange information on relevant industry trends and developments.

Prepared and Submitted by:

Macy Neshati
Executive Director/CEO